Brief History of the Internet of Things and the Elusive Quest to Measure Performance

Shoumen Palit Austin Datta

MIT Auto-ID Labs, Department of Mechanical Engineering, Massachusetts Institute of Technology, Cambridge, MA MDPnP Lab, Department of Anesthesiology, Massachusetts General Hospital, Harvard Medical School, Cambridge, MA Center for Robots & Sensors in Human Well Being, School of Engineering Technology, Purdue University, W. Lafayette, IN

ABSTRACT

Performance is a purveyor for the progress of civilization. Progress is synonymous with improvement, efficiency and a general sense of being or building better than before. Quantification of states before and after are indicators of the value of performance, which, if positive, may constitute tangible (physical, procedural) or intangible (moral sentiments, security) contribution toward progress. Social and scientific tools to measure performance are a part of our historical progress. In the past few centuries frameworks and tools have been developed. In the 20th century electrification, automobiles, computation and connectivity accelerated our pace of progress. In the 21st century even more tools and technologies are attempting to measure many different aspects of performance. This brief essay is an attempt to selectively discuss a few of these concepts and how they relate to performance measurements. Here we consider the underlying concept of connectivity and how it has germinated the ideas we refer to as the internet of things (IoT), context awareness and the interaction between percepts, environment, actuators and sensors (PEAS). The complexity of these related domains and their convergence shapes performance. Measurement of isolated parts may offer an incomplete glimpse of performance but that is all which is possible, at present. Measurement of performance is only as good as the granularity of data, the ability to sense the critical nodes of data, the quality of the acquired data and curation of data. We have conjured a tool in this process (measurement of performance) based on connectivity and context awareness between PEAS. This context awareness tool (CAT) is expected to be replete with problems both in principle and in practice. Nevertheless, we address a narrow cross-section of CAT in the context of the agro-ecosystem (AES). We discuss digital architecture for mapping sensors (DAMS) as a tool to explore performance at the nexus of AES, which includes critical domains (food, energy, water, soil) where it is important for civilization to monitor and measure performance, locally and globally.

Brief History of the Internet of Things and the Elusive Quest to Measure Performance

Shoumen Palit Austin Datta

In 1513, the discovery of the isthmus at Panama by Vasco Núñez de Balboa triggered the idea of creating a trans-oceanic canal. Francisco Lopez de Gomara¹ suggested (in his book, published in 1552) Panama, Nicaragua, Darien and Tehuantepec as choices for a canal. Not until the 19th century, would the canal building commence under the leadership of Ferdinand Marie Vicomte de Lesseps, a French diplomat credited with "parting the seas" to construct (1859-1869) the first² Suez Canal³. In 1877, buoyed by the engineering feat in Egypt, Ferdinand de Lesseps floated an "old" idea to create an inland sea in Algeria. Flooding the Sahara⁴ garnered attention⁵ which continued⁶ to stir debate⁷ and fueled a fiction⁸ which could be transformed to reality⁹ in the future. Ferdinand de Lesseps commenced the construction of the Panama Canal (circa 1881-1882) but did not live to see the completion of the Panama Canal which had to stop due to deaths from malaria and yellow fever¹⁰. Lesseps died in France (1805-1894) before the US Army Corps of Engineers could resume construction in 1904. The Panama Canal was completed in 1914, more than 400 years after the discovery of the isthmus at Panama.

Grand ideas¹¹ take time to germinate. More importantly, the context for the emergence of the vision may take millennia to evolve. The event of the discovery of the isthmus at Panama by Vasco Núñez de Balboa was not a point of time but a grand culmination of a tapestry of progress of maritime exploration. Such events may have started with human evolution but milestones with scientific evidence points to events which occurred 65,000¹² years ago, 11,000¹³ years ago and 8,000¹⁴ years before the fateful discovery of 1513 which connected seas, lands and people.

Automation captured the human psyche as far back as the 10th century BC. Apocryphal (?) anecdotes suggest¹⁵ that life-size, human-shaped figure created by mechanical engineer Yan Shi was supposedly presented to King Mu of Zhou (1023-957 BC). A programmable automatic flute¹⁶ from the 8th century BC may have inspired the 18th century AD automaton flute player by Jacques de Vaucanson (1709-1782) and first exhibited on February 11, 1738 in Paris (Vaucanson claimed that the idea came to him in a dream). He also created the *Canard Digérateur* or Digesting Duck unveiled on 30 May 1739¹⁷. A century later, Charles Babbage designed (1833) the Difference Engine. In 1840¹⁸, his wife, Ada Lovelace "sketches" an account of the Difference Engine¹⁹ noting that the "Analytical Engine weaves algebraic patterns just as the Jacquard loom weaves flowers and leaves." In another century automation arrives through Asimov's²⁰ fictional automobile *Sally*²¹ in 1953. A journey that began in the 10th century BC and accelerated in the 20th century AD from fiction (*Sally*) to fact (autonomous vehicles on roads).

Exploration and automation stretching to computing represents an agile fabric of innumerable systems, events and instances whose movement gained momentum²² in the USA in the post-Sputnik era. Norbert Weiner²³, Claude Shannon²⁴ and Joseph Licklider²⁵ represent pillars of thought²⁶ who paved the path for the *industrial revolution* to enter the *systems age* via the Internet²⁷ and its veritable tsunami of data and information. The concept of the internet of things (IoT) is a part of this fabric of connectivity.

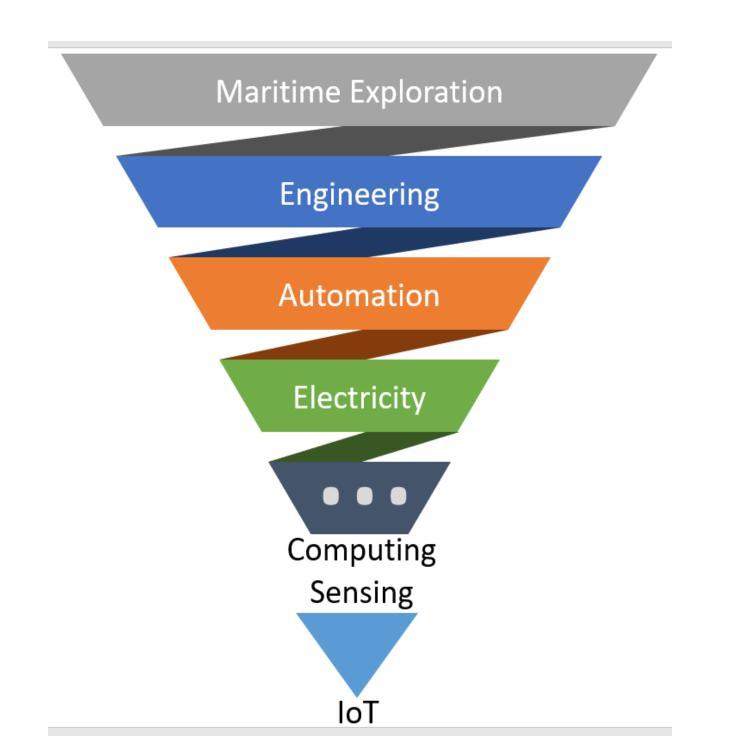


Figure 1: The fragment of the tsunami that we refer to as the concept of the internet of things²⁸ (IoT) is a design metaphor where objects, processes and decisions may be connected between domains, people and networks through the medium of the internet. IoT is neither a technology nor a tool. IoT is a blanket of ideas suggesting how to connect with entities²⁹ that generate data (perhaps acquired from sensors) and use the data to inform (linear) systems or humans who may use the information to actuate systems, change parameters or supply knowledge stores to enrich logic, rules and reasoning tools.

Connectivity is a natural law because every atom is connected to every other atom through the forces of gravity (graviton³⁰). It is difficult to decide whether physics mimicked biology or if biology mimicked physics with respect to connectivity. Ramón y Cajal's drawing of neurons³¹ (see Figure 2) connected in layers is a striking example of connectivity validating Charles Babbage's design (artifact) of *The Difference Engine* and Ada Lovelace's description of the same (*Analytical Engine*) as "patterns" analogous to "flowers and leaves" woven by Jacquard looms. In the 20th century artifacts of connectivity may include the network of highways³² and the information superhighway³³ which evolved from NII³⁴ (National Information Infrastructure) which was a termed coined by Robert Kahn³⁵ in the mid 1980's. Information Superhighway has grown due to the internet. Dining table discussions about the internet occasionally may include the parallel that the 7-layers of the OSI model and 5-layers of the TC/IP³⁶ protocol may have been inspired by Ramón y Cajal's sketch of the neural organization of the human retina (Figure 3). The "impression" is connected to Vinton Cerf's undergraduate years at Stanford³⁷.

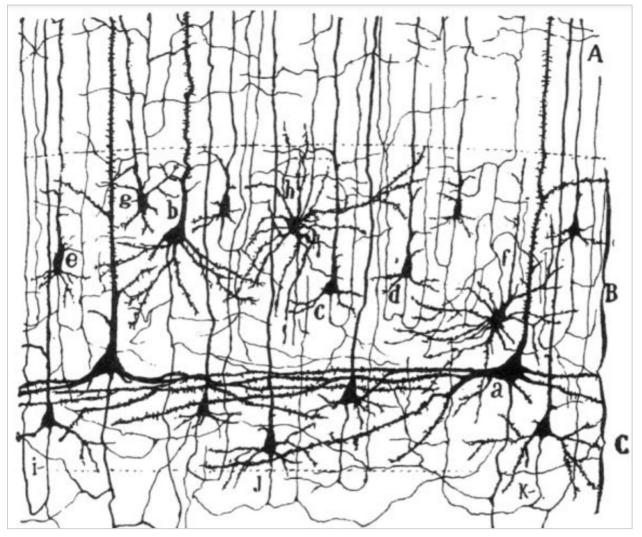


Figure 2: Ramón y Cajal's drawing³⁸ of neurons in layers 5–7 of the 15-day-old human infant visual cortex, using the Golgi method.




Figure 3: Neurons in the mammalian retina³⁹ by Ramón y Cajal (1900) may have inspired graph theory and knowledge graphs⁴⁰, as examples of biomimicry in computation and bio-inspired technologies⁴¹.

Another artifact of connectivity is the subset of digital connectivity which evolved from the advent of telecommunications⁴² and exploded with the implementation of the internet where data was conceived as packets⁴³ with *delivery addresses*. Instantly, access to data was *as easy as a packet which can be delivered to any digital address, anytime, anywhere via the internet*. Suddenly data from sensors⁴⁴ and remote sensing and imaging tools (oil and gas pipelines⁴⁵, leaves⁴⁶, tree⁴⁷ canopy^{48,49}, radiation⁵⁰) made it virtually possible to SEE or *sense everything everywhere* (paint-based computation⁵¹, sensors in fabrics⁵²) through the medium of information technologies using packets to transmit data (*data delivery as a service, data as a service*).

Hence, evolved the principle of ubiquitous⁵³ computing⁵⁴ which in principle may be in real time. However, it stumbled in practice due to the cost⁵⁵ of computation⁵⁶. Vinton Cerf's "I P on Everything"⁵⁷ (I *pee* on everything) was the witty clarion call for embedding the IPv6⁵⁸ standard⁵⁹ in all things⁶⁰ to enable "bit dribbling" between "digital" objects. These ideas were flanked by "tangible bits"⁶¹ from Hiroshi Ishi⁶² and the "atoms to bits" paradigm⁶³ of "*Internet 0*" from Raffi Krikorian⁶⁴ and Neil Gershenfeld⁶⁵ followed by the origins⁶⁶ of internet of things⁶⁷ by Sanjay Sarma^{68, 69} and others⁷⁰. The borborygmi of radio frequency identification (RFID) and standardization of the electronic product code (EPC⁷¹) shifted the thinking from stationary goods and products with static bar codes to dynamic digital objects which can be unqiuely identified in any process or supply chain and tracked and traced digitally between any number of transactions and globally routed to any recipient or system as *data packets*.

Project Oxygen⁷² offered extraordinary insight into the art of the possible⁷³ and represented a consilience and confluence⁷⁴ of ideas but it was cost-prohibitive for real world applications, circa 2000. With decreasing cost of computation⁷⁵, memory⁷⁶, data storage⁷⁷ and transmission⁷⁸, these streams, turned into raging rivers. The convergence of these tools with initial thoughts about the networked physical world⁷⁹ were far more than the sum of the parts. It ignited the concept IoT⁸⁰ to transform connectivity as a foundation germane for all things, systems, enterprises, domains to be "*always-on*" in an "*asleep but aware*" interactive mode with each other to optimize outcome and promote performance.

The anastomosis⁸¹ of IoT with cyberphysical systems⁸² (CPS⁸³) has penetrated almost every field from asteroids to zeolites and engulfed them within the new⁸⁴ laissez-faire world of DIKW⁸⁵ hierarchy. The mobile smartphone represents the grand conduit for the aggregated dissemination of distributed facets emanating from the DIKW pyramid. The mobile platform appears to be the global choice to access and implement all and any service which is possible, via the smartphone, where this ubiquitous mobile device serves as the platform for information⁸⁶ arbitrage. With ease of access to mobile connectivity, the quantum leap of expectation from connectivity has catalyzed a paradigm shift. Users desire that their *experience*⁸⁷ must be oblivious of the underlying technology. Customers demand user-friendly platforms to access *actionable* information in real time at the point of use, faster and faster, cheaper⁸⁸ and better.

The paradox of connecting our kitchens, cars and bodies⁸⁹ to a smartphone and the cloud⁹⁰ is the new paradigm for ubiquitous connectivity. The service is of value only if the outcome delivers improved performance.

PERFORMANCE - PEAS

The shift of focus from data quality to quality of *actionable* information is one metric to measure improvement in performance. Plethora of systems and vast number of tools are available to address performance. The framework referred to as PEAS⁹¹ is a mnemonic borrowed from Agent-based systems and addresses performance through convergence of percepts (P), environment (E), actuators (A), and sensors (S). PEAS is a platform for a systems-level, collective, broad spectrum analysis of data from multiple nodes in operational domains, sensors and cyber-physical systems (CPS⁹²). Dissection and synthesis of (curated) data using application/domain specific logic, rules and reasoning tools (for example, machine⁹³ learning) may generate information to inform decisions and/or decision support systems (DSS). The latter viewed as "actuation" may be partially or fully automated or trigger humans to act on data and information, if the data generated actionable information and if information was present in the data (raw data).

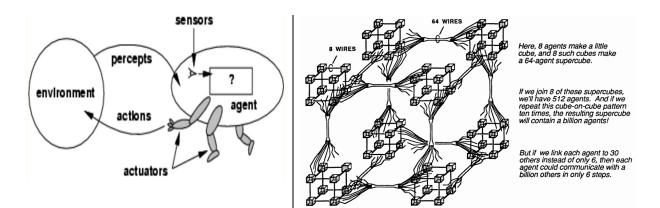


Figure 4: Illustration (right) from Society of Mind by Minsky⁹⁴ (page 315) shows the cube-on-cube concept where each cube is a software Agent. In application specific performance optimization, data and contribution from each sub-component of PEAS may be viewed as individual cubes. It may represent a digital proxy⁹⁵ of the physical entity or serve as a container or receptacle to acquire data from specific nodes (comprised of different data sources, for example sensors, RFID, PLC systems). Connectivity between cubes are central to optimize performance by prioritizing factors which influences the outcome. In one regard, *cube-on-cube* may be a traditional linear optimization problem common in operations research But, *cube-on-cube* Agents are not a series of static, rigid and inflexible PDE or ODE. The Agent system is dynamic, flexible and non-linear with respect to feedback and configuration of data cubes (which could be left "empty" if the data is not relevant to that instance of optimization). In an equation based model (EBM) optimization may become error prone if variables lack data or are asynchronously eliminated with changes in configuration, for example, UAV (drone) collecting soil sensor data from a field to estimate soil nitrogen, phosphorous and pH to inform users or fertilizer distribution systems. The cube-on-cube system is scalable (10 to 10,000 acre field). Each Agent (cube) may be linked to 30 or 300 cubes rather than six cubes (shown in cartoon). Composability enables agile systems to adjust, adapt and secure⁹⁶ diverse applications to improve performance for linear and non-linear systems.

The complexity of fine-tuning performance⁹⁷ improvements using parameters relevant⁹⁸ to "global goals" in a dynamic environment⁹⁹ must consider a range of activation/inhibition¹⁰⁰ actions between parameters. Linear push-pull systems may use one or more combinations of numeric values, weights, rates, flows and/or ranges. The situation may become unwieldy. State space¹⁰¹ expansion may paralyze traditional optimization routines. Adaptive autonomous¹⁰² agents (for example, agents in the *cube-on-cube* system) may better serve non-linear optimizations and propose *good enough* outcomes (for that scenario) using composable elements to adapt to applications and/or domains. PEAS evolved from these ideas as a "fluid" tool in a portfolio of systemic solutions. However, in many routine instances, point¹⁰³ solutions with a limited set of variables may provide sufficient information to be valuable.

Improving performance by capitalizing on connectivity is the essence of integration of the principles of IoT with the practice of PEAS. But one must hasten to add that it is not a general solution. Perhaps 80% of scenarios may be better served with point solutions or point solutions plus a mild dose of machine learning (ML) to optimize data-informed decision as a service¹⁰⁴ (DIDAS). In higher order DIDAS we move to the next layer of linear logic, rules and reasoning tools (LRRT or artificial reasoning tools, ART) to go beyond sense, analyze, respond to trigger SARA¹⁰⁵ (Sense, Analyze, Respond, Actuate).

In complex optimization scenarios the combination of IoT plus PEAS may reveal its promise by its ability to address non-linear systems. The potential vastness¹⁰⁶ of the IoT connectivity fabric may feed data from a wide selection of percepts, signals from the environment and sensors (remote monitoring). By combining and analyzing data using a PEAS model, the data-informed decision (DIDAS) may not only auto-actuate a few instances but could deploy swarm¹⁰⁷ actuation (SARA activation of wastewater systems in a county or a million acre farm). Insufficient trust in DIDAS may limit auto-actuation but it may inform humans in the loop who may decide when (if) to deliver the actuation command.

The challenges of cybersecurity¹⁰⁸ must be considered for PEAS knowledge stores, knowledge networks and knowledge graph¹⁰⁹ databases. The risk in swarm complexity¹¹⁰ (applying¹¹¹ the concept¹¹² of swarm intelligence) is the trust in the task of building dynamic and composable application-specific and/or domain-specific PEAS models which are replete with logic, rules and reasoning tools (LRRT) which are essentially linear systems. Unleashing swarm actuation of water irrigation on a million acre farmland by activating sprinklers may be unnecessary if the PEAS model was updated with data and information about forthcoming rainfall.

Is the PEAS system capable of discovery? Discovered data and information must be relevant, current and updated. PEAS is expected to discover and connect, often in an *ad hoc*¹¹³ manner, to a spectrum of percepts [P], environmental [E] signals and sensors [S] which feeds data to help PEAS, as a system, to perform its function. PEAS may not be "hard" wired to these data sources. Security and discovery is pivotal to "reasoning¹¹⁴, searching and finding" the correct percepts, the environment and the sensors which the PEAS system needs for case specific¹¹⁵ instances, queries, applications, domains.

Connectivity to *deliver discovered data* to data fusion or LRRT engines (for example, data from sensor search engines) will depend on systems interoperability, systems integration and systems synergy. Therein lies a greater challenge for standards based operations in a world with highly unstructured data. One solution proposed¹¹⁶ circa 1972, is the concept of knowledge graphs (KG) which took 40 years¹¹⁷ to enter the technical parlance with respect to connectivity of data and relationships. Importance of KG appears to be over-shadowed by the irrational exuberance due to the hype of artificial intelligence (AI).

Analytical frameworks in PEAS must address the marketing bluster about AI. In one example, non-scientists and publicity people define artificial intelligence erroneously¹¹⁸ as simulation of human intelligence by computers. It may remind the scientific community of another misadventure in naming, the fact that statistical mechanics¹¹⁹ is a field in physics that is incorrectly named.

Today, intelligent machines are catch-all sound-bites without teeth because it is based on unfounded optimism which ignores problems even within the narrow confines of IoT and PEAS systems. Just underneath the IoT umbrella lies CPS where time-synchronized hardware-software integration is a hallmark¹²⁰ yet to be achieved. CPS, in turn, is the foundation of embedded¹²¹ systems. Time guarantee (concurrence) in embedded systems plays a critical role but we are far from its practice¹²² even though it is recognized as essential in the CPS framework¹²³.

The future¹²⁴ of the IoT roadmap¹²⁵ is littered with problems from many sources which may influence¹²⁶ the paradigm of ubiquitous connectivity. Leaps in computation and telecommunications catapulted the notion of ubiquitous connectivity to the cacophony of digital transformation which incorporates innovation from wireless systems¹²⁷ and broadband communication¹²⁸ to better enable time critical¹²⁹ operations using 5G. The latter, if combined with 8K¹³⁰ visualization, may catalyze robotic surgery. It is true real benefits from remote surgical procedures such as laparoscopic cholecystectomy, appendicitis and phacoemulsification (cataracts) far outweigh the risks on the path to progress. CPS, IoT, PEAS and other systems will continue to pose hard and harder problems, which we view as opportunities.

Discovery tools for auto-detection of attributes and characteristics between entities, Agents, models are components of the digital-by-design metaphor. Research in connectivity must develop digital semantic sensors to sense *what needs sensing*. The notion of "sensing the need to sense" moves beyond semantic detection and introduces cognition where cognitive supervisors¹³¹ monitor the semantics and epistemology¹³² of processes which calls for convergence of knowledge graphs and semantic¹³³ tools.

Hence, many PEAS must connect as an ecosystem (PEAS in a pod). The rate limiting steps are cryptic within the functional orchestration of these alliances and systems which are inextricably linked and must be guided by the practice of connectivity. In order to deliver value, connectivity must span a broad spectrum of dynamic ecosystems yet must be *domain*¹³⁴ *specific*. Implementation of connectivity must be protocol-agnostic, location agnostic and time sensitive (maximize transmission, minimize steps), with respect to sense and response, between the core system and the edge user. At the dawn of the 21st Century, connectivity came of age through the Internet.

The internet was viewed as a storage platform¹³⁵, copying machine¹³⁶ and economists¹³⁷ explored its ability to reduce transaction cost (for example, education¹³⁸, communication, replication, transportation, tracking, verification). Democratization of information was thought of as a driver for global economic growth, development and intangible benefits due to digital dark matter¹³⁹. These advances may be traced to a single seminal work in the 19th century¹⁴⁰ (and its follow up¹⁴¹) and a single seminal work in the 20th century¹⁴² (and its follow up¹⁴³) which revolutionized computing, search, discovery and helped not only in creating software, robotics, IoT, CPS, and PEAS but opened up new vistas, such as networking¹⁴⁴ nano-things¹⁴⁵ by building on the molecular connectivity between atoms and bits¹⁴⁶ which espouses the idea that any "thing" (atom) can be connected to its data, that is, the data of things, in terms of bits.

BITS of DATA

In an oversimplified view, models that facilitate data cross-pollination are at the heart of performance. One conceptual model is given by PEAS. Modeling PEAS versus implementing PEAS are two different worlds where interdisciplinary actions are necessary to meaningfully translate science, engineering and data to real life solutions and decisions. The rationale of data cross-pollination salient to appreciating the significance of the cleavage between data, meaningful data and contextual value of information, suggests that we avoid the use of the phrase "data driven" and adopt "data informed" to trigger a reasonable change of perspective acknowledging that all data is not meaningful. Data in different contexts and semantic scenarios may assume different meanings. Data in a linear system have a different value than in a non-linear system where the feedback loop could alter the significance of data.

Can data guide our decision-making process if it is devoid of experience, intuition and lacks prior knowledge? Data may not *drive* decisions because we do not know how to meaningfully embed experience or encapsulate knowledge¹⁴⁷ from graphical models. Upgrading from DIDAS (data informed decision as a service) to KIDS (knowledge informed decision as a service) may remain aspirational. Data *informs* the process but other data (data fusion, feedback) and humans-in-the-loop may re-structure, recurate, re-configure and modify the data in order to use it in a manner that fits the purpose to deliver an anticipated outcome. This iterative approach has left room for bias which could color the outcome. By acknowledging the imperfection of the system, where data may be only one input, the collective outcome may be best described simply as *data informed*.

Thus, any attempt to discuss data will lack veracity. Comments may be made about the tools with which data may be analyzed. Depending on the application, data tool kits may include feature selection and feature engineering in data preparation and presentation to analytical processes. With increasing data volume, automated feature extraction and automated knowledge graph discovery may reveal novel or new dimensions in data analytics, if the quality of data and curation of data assures that anomalies¹⁴⁸ are removed and data represents more meaningful signals¹⁴⁹, less noise.

Machine learning (ML) may become routine for analyses in domains where probabilistic induction is applicable. If the process is iterative (Markov chain) then probabilistic analyses (Bayesian tools) may be uninformative¹⁵⁰. Hence, ML may be valuable if based on rigor, reason and humility rather than hype and hubris. Point solutions and simple PEAS cases are linear instances where ML, if judiciously applied, may be beneficial. In non-linear instances Bayesian inferences relating past and current probabilities with future predictions may be worthless¹⁵¹.

The inability of machine learning algorithms to be useful in non-linear instances reinforces that AI is a misnomer. ML is often viewed *under the bonnet* of AI. There is no canonical 'intelligence' in 'artificial intelligence' or any possibility that intelligence can be distilled in the form of knowledge representation¹⁵² using conceptual graphs¹⁵³, discrete symbols and logic in computational modules, which are all linear, for practical purposes. That does not make graphs useless but useful when relevant.

Intelligence builds on non-linear feedback (loops which affirm learning, behavior, experiences) with cyclic dependencies which can neither be replicated by graphical models nor fixed¹⁵⁴ with statistics or rescued by statistical dependencies to generate Bayesian intuition, which is the mainstay in ML and DL (deep learning using neural networks). Deep neural networks (DNN) relying on Bayesian inferences are clogged with artifacts of linearities and entrenched in bias so much so that it may not offer trustworthy or reliable¹⁵⁵ answers of value (numbers are not answers). These linear connections are devoid of memory that separates biological intelligence from machines or prediction engines. The latter lacks memory and hence unsuitable and incapable of predicting complex behavior.

The example of the usefulness of ant-based¹⁵⁶ algorithms are not about "intelligence" but rather "swarm" activity representing a *cross-section* of animal behavior in a specific circumstance. Capturing the essence of the latter proved to be useful in routing protocols but it does not warrant the conclusion that we have captured intelligence. We transformed biomimicry¹⁵⁷ to our advantage in decision systems.

AI was erroneously named due to historical accidents and may continue to conjure images in the social conscience as a marketing blitz in historical context. A fitting analogy may be the impressions carried over from movies, for example, *A.I. - The Movie*¹⁵⁸ or *The Boston Strangler*¹⁵⁹, a movie¹⁶⁰.

At best, rehabilitated AI may be referred to as artificial reasoning tools (ART) but there is nothing "artificial" because logic and rules in *any analytics* approach or analytical technique are programmed by humans. To be mathematically correct, *analysis* is a term applied to calculus and all higher mathematics that uses calculus. Logic, rules and reasoning tools (LRRT) devoid of calculus may be hand-waving. Machine "learning" also takes "artistic" license by creating the illusion that machines are *learning*, when in reality machines are likely to be linear systems, applying stored logic and rules, programmed by humans, to data and information from infrastructures created by humans.

11 • Shoumen Datta • shoumen@atta8@mgh.harvard.edu (Massachusetts General Hospital, Harvard Medical School)

Neither ML nor AI creates anything new or novel but applies programmed logic and rules in all possible and "allowed" permutations and combinations to data. There aren't any "magic inside the black box" but "machinery" which *supplies correlations using correspondence rules that govern the function*. The "machinery" is the <u>relation</u> between variables determined by functions. By definition, function is a relation between two variables which maps to values given by domain, range, Cartesian coordinates (x,y) or polar coordinates (r, θ). Values or sets of values and limits are deduced, derived, formulated and programmed by humans (algorithms) at the heart of the engine in any *learning machinery*.

Pedantically speaking "LRRT" are *machinery applications* of mostly linear logic (LO), rules and reasoning (RE) tools (TO) and techniques. LRRT or LORETO are not glib and smug acronyms or labels but conveys the unvarnished concept in an effort to reduce bias and increase credibility with respect to what is deliverable. R2T2 (Rules, Reasoning, Tools, Techniques) may be a nostalgic¹⁶¹ option but is it sufficient for a society besotted with the term AI irrespective of the insanity of artificial intelligence?

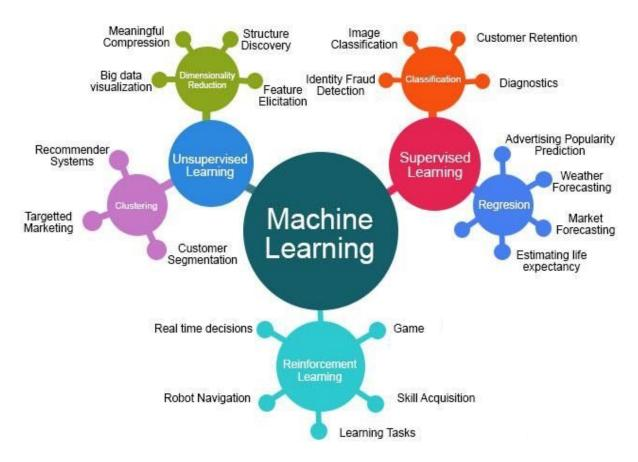


Figure 5: Machine learning algorithms may convey illusions of analytical grandeur but *learning* simply refers to a mathematically astute ensemble of logic, rules and reasoning tools (LRRT). There are no magic outcomes from feeding or applying data to any ML tool without significant *a priori* preparation.

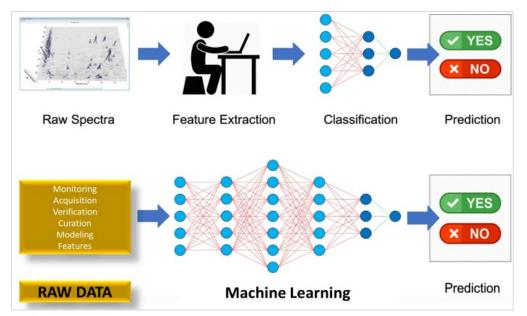


Figure 6: Using data to predict¹⁶² or inform a decision does not abide by standard operating procedures.

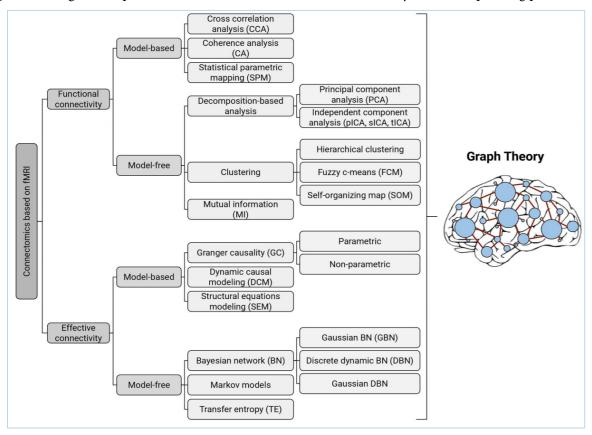


Figure 7: Encapsulating correspondences and connectivity between data using graph theory is useful but non-linearity remains unresolved even if the methods (left) can be represented by graphs. Extrapolating nodes as regions in the brain and edges as connections is just a sketch. Drawing inferences about brain function from fMRI data may be comparable to using Lomekwi stone tools¹⁶³ to build MOSE¹⁶⁴.

FROM BITS of DATA TO INFORMATION (LINEAR) AND KNOWLEDGE (NON-LINEAR)

One of the attributes of software Agent-based systems is the ability to share information without exposing data. Inference about sender's data may be deduced by the recipient from the information but the raw data remains unexposed (hence, its applications in cybersecurity, Datta, 2016). A very simplified example which is often provided to undergraduate students when introducing hidden Markov models¹⁶⁵ (HMM) in steganography¹⁶⁶ or steganalysis¹⁶⁷ or other applications of Markov chains¹⁶⁸ often involves a dynamic duo¹⁶⁹ (Alice¹⁷⁰ and Bob¹⁷¹, Bonnie and Clyde¹⁷²) featured extensively¹⁷³ in game¹⁷⁴ theory¹⁷⁵ and decision¹⁷⁶ science¹⁷⁷.

In this example, Bob (who lives in Boston, Massachusetts) engages in activities based on whether it is "sunny" or "rainy" but refuses to share with Alice (in Alice Springs, Australia's geographic center) the actual weather. From their conversation, Alice gets to know whether Bob was gardening or cleaning. Alice deduces the weather in Boston when Bob states that he is gardening (deduction: "sunny") or he is cleaning (deduction: "rainy"). Albeit oversimplified, this is an example of hidden Markov model where the weather data is "hidden" but the shared information contain sufficient clues to reconstruct the data.

These linear connections abstracted from information and/or behavior are amenable to linear (acyclic) techniques generally used in artificial neural networks (ANN) devoid of any "intelligence" in this context. Abstraction of the behavior of an ant foraging for food versus its behavior after acquisition of food offers the opportunity to track pheromone¹⁷⁸ deposits. Summation of the pheromone deposits over a *swarm* of ants reveal patterns: the shortest distance. Over the past couple decades, tools based on ant¹⁷⁹ algorithms¹⁸⁰ are staple in network¹⁸¹ routing¹⁸², load balancing in software systems¹⁸³, graph¹⁸⁴ networks and optimization applications including directed acyclic graphs¹⁸⁵ (DAG) and beyond¹⁸⁶.

Non-linearity in DAG is emphasized by the fact that a directed acyclic graph (DAG) is a directed graph that has no cycles but sequences, organized in a topological order. This is the core of computation. Human programming makes computation adept in handling information where sequence and linearity rules. Information technologies are bereft of cyclic dependencies but knowledge and intelligence depend on cyclic dependencies. Humans are still incapable of encapsulating knowledge. Information-informed decision as a service is the best possible higher level outcome following data-informed decision as a service (DIDAS). If methods are expressed in terms of graphs (Figure 7) and if graphs with edges and vertices are linear, then knowledge graphs and artifacts claiming *knowledge* as a tool are *misnomers*.

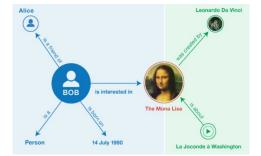


Figure 8: Traditional knowledge graphs (KG) are encoded as *<subject, predicate, object>* RDF¹⁸⁷ triples (cartoon, left). RDF Graphs¹⁸⁸ and Labelled Property Graphs¹⁸⁹ (LPG) are directed graphs (linear) but allows instantiating each fact by attaching auxiliary key-value (relation-entity) pairs to edges. Edges representing relationships can have properties (useful to provide metadata & semantics to relationships of nodes).

Abstraction in the *cube-on-cube* model fits linear and sequential data flow. The PEAS paradigm offers room for cyclic dependencies (see Figure 4) as an embedded natural concept where percepts and environments are expected to interact. Actuation changes "state" of things which will modify percepts and environments. Transforming information from PEAS to PEAS-derived knowledge may be difficult to accomplish using tools built with and biased toward linear systems. Non-linear cyclic dependencies in PEAS may be modeled using Agents, where each Agent is a specific node or sub-node which re-informs itself and updates its parameters with each relevant event/cycle that occurs and re-occurs (Figure 10) in its environment and ecosystem. Non-linearity of PEAS and cyclic dependencies fit Agent-based systems.

There is room for doubt whether even advanced software Agent-based systems can represent knowledge but it may be possible to accomplish a rudimentary state of knowledge possessed by the lowest members of the animal kingdom (for example, ants). The speed of travel on the information superhighway bears little, if any, on the dimensions of knowledge. Solving Newton's equations of motion for 3 bodies under their own gravitational force, 100 million times faster¹⁹⁰ than a state-of-the-art solver versus deep artificial neural network (DANN) is a remarkable display of brilliant engineering but perhaps not an intelligent operation. It has the computational brawn but doesn't it lack the brain?

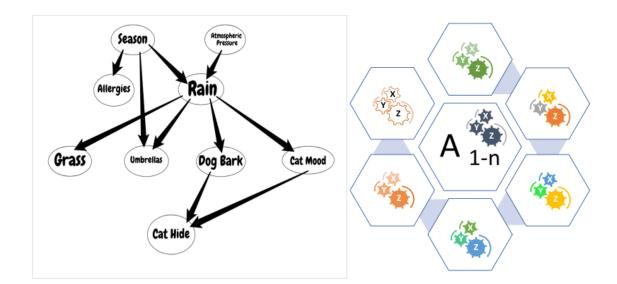


Figure 9: Linearity (acyclic) of Information (left) vs Non-linearity (cyclic) of Knowledge (right). At the heart of graphs are models, for example probabilistic graphical models (Bayesian Belief Networks¹⁹¹) representing conditional dependencies between random variables through directed acyclic graph (left). Information as sequence of events is the ground zero theme irrespective of the sophistication of tools or techniques. The outcome may be immensely beneficial and really valuable as a service for society even if it is devoid of true knowledge or what may be justified as intelligence. In the non-linear (right) world of knowledge, as a *prelude* to intelligence, information is acted on by other pieces of information, either continuously or asynchronously, in a cyclic manner (x, y, z gears and connected hexagons) over several different layers (A₁ through A_n in cartoon) but all parameters (hexagons) may not be always relevant.

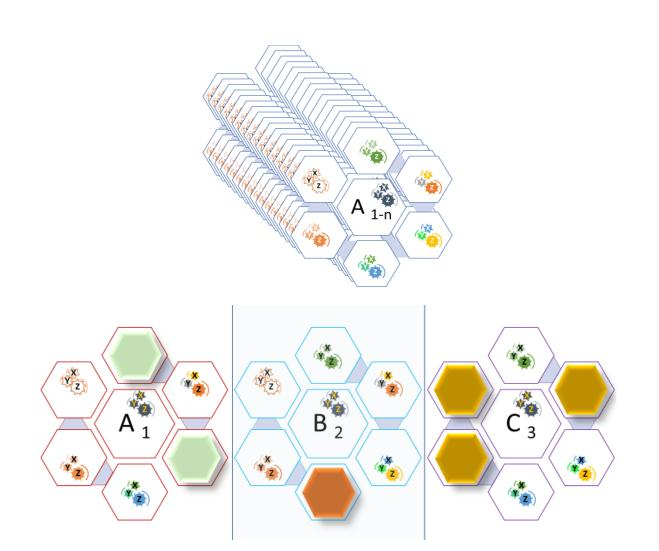


Figure 10: Non-linear cyclic dependencies that underlie traditional knowledge may be viewed as a time series which appears in stages, shown as vortex (cartoon on top). The timing of these events and what information they may contribute to the repertoire of knowledge is unknown. Some facets are genetic (inherited), evolutionary and epigenetic events with periodicities which may be random or may last a minute or over a month or take a millennium. Complex patterns of behavior seem to be transmitted between communities¹⁹² and from parents to children but neither equally nor equivocally. A few individual layers of the vortex (top) are shown as A1, B2, C3 (bottom). These parameters are often contributing, updating, modifying and connecting information loops with values, events, and experiences. These changes are continuously altering the cyclic dependencies between nodes, sub-nodes and sub-segments of stored information, which we may refer to as memory, in the system. But, not all attributes are active in all instances of this dynamic interaction. Hexagons in solid colours in the cartoon suggests that factors or data from select nodes or sets are excluded in case-specific (domain-specific) instances of interactions and/or events. These machinations of knowledge, therefore, are still largely unknown. Hence, AI and the gobbledygook of artificial intelligence is a marketing artifact. AI does offer some weird¹⁹³ form of entertainment but at what cost?

WHERE WE ARE – WHAT MAY BE POSSIBLE

After considering tools from 3.3 million years ago (Harmand *et al*, 2015) and traversing many paths since the 1500's (López de Gómara, 1552) we have witnessed an embarrassment of riches in terms of data and information but largely nonplussed about how to transform it to knowledge, assuming that we understand what constitutes knowledge. But there is one conclusion that is not impossible – human systems have no clue how to capture intelligence in any system. Humans can handle logic applications but it is oxymoronic to think of AI as *safe and sound*¹⁹⁴ without any understanding of what constitutes intelligence. The march of unreason of AI is a bag of tricks for for-profit marketing and businesses which may not care or deliberately choose to remain untethered from facts, credibility, truth and science.

An abundance of "hand-waving" analogies may be presented. In one analogy, knowledge or the understanding of knowledge, may be viewed as behaving like electrons. As soon as the position of the electron is about to be measured, the electron changes its location. The act of measurement induces the change, introducing the unavoidable uncertainty¹⁹⁵ of what is being measured¹⁹⁶. Tools and techniques to probe knowledge seems to change what *we think we are probing* versus the state of knowledge *when it is probed*. This cyclic property of this *modus operandi* (failure) is due to humans with grossly incomplete understanding who are deciding (theorizing) and designing tools, techniques and metrics based on human-induced theories of what to aim to measure and how to measure. Collectively, the quagmire of mis-measure has spawned misunderstandings and mass marketing of public deception by transforming absurd tabloid-fodder into veritable truth by GO-ing¹⁹⁷ the distance, deliberately, with tawdry acts.

In another example, even less comprehensible to our state of knowledge, is the observation of *unlearned* behaviors which appear to be "genetic" or "hereditary" but devoid of any explanation either in terms of genes or molecules (biochemical genetics or molecular biology). The publicly available demonstration of this example may be found in a 21st century movie¹⁹⁸ where a father and his long lost daughter meet for the first time in 16 years and shares a late night snack of cereal. The mannerisms in the movie are relatable among humans and social behavior¹⁹⁹ in animals²⁰⁰. Transmission of behavior is an indisputable fact even if its physiological, biological and molecular basis remains largely unknown.

The inability of the for-profit world to accept these facts is leading to gargantuan waste and ludicrous investments that siphons away capital from pressing problems due to lack of global access to public goods (for example, food, energy, water, sanitation, healthcare and education). The outcome from corporate malfeasance may lead to mortality and morbidity when ill-informed decision support systems (DSS) are deployed²⁰¹ in essential services (for example, health, security, transportation). Painting "big" business with a broad brush of bad behavior may not be incorrect but it behooves us to point out that a few thoughtful humans are aware of these facts. Extracting information from data is not a simple task (*putting metadata to work is harder than just putting metadata together*²⁰²).

The information superhighway connected us to the Information Age. The path to "Knowledge Age" is deeply shrouded in dense fog. Fog lights and foghorns²⁰³ are unlikely to help us to reach the nirvana of knowledge. Then, what is possible? Is the mantra of ubiquitous connectivity still useful?

REVISITING UBIQUITOUS CONNECTIVITY & "CONTEXT AWARENESS" FOR PERFORMANCE

Context aware computing²⁰⁴ is a grand idea that is >30 years old but except for a few²⁰⁵ brilliant²⁰⁶ pilot²⁰⁷ projects²⁰⁸ the initiative²⁰⁹ appears to be shining brightly behind a bushel. The concept of context has been recognized in computation for >60 years yet implementing the infrastructure²¹⁰ necessary for *discovery* of what is in the environment (information²¹¹ context²¹²) of a device or system appears to be a difficult²¹³ task²¹⁴. For *discovery* mode the protocols/tools must be built on pillars formed by standards, adopted by global entities transmitting beacons, receiving information and/or other bidirectional communications (including voice and complexities associated with semantic context of speech²¹⁵).

The difficulty in creating standards due to bureaucracy and erosion of trust between standards organizations may have contributed to the penchant for laissez-faire unstructured systems (data). The latter has democratized citizen engagement and even science has benefitted from the out-of-the-box structure-less exchange. But the increasing number of sloppy standards (if, then) and many standards²¹⁶ to suit different nations, applications and special interest groups has prevented the ability of devices and data to discover and connect, securely, when necessary or appropriate. Adopting a few standards may be conducive to connectivity and context aware computing as long as these standards follow "standard" rules to facilitate interoperability *between the standards* for connectivity.

This discussion (above paragraphs) is unoriginal. These thoughts may be found embedded in millions of documents by thousands of groups, pundits and critics. Yet, still, one may find it difficult to print from a wireless networked printer when connecting from a mobile device, tablet or smartphone.

The principles²¹⁷ underlying MANET²¹⁸ (mobile ad hoc networks), mesh networks and multihop²¹⁹ protocols stopped short of the "search and discovery" standardization that could have spawned an era of connectivity²²⁰. The "publish/subscribe" mode on preconfigured systems and "beacons" to detect what is in the environment is pretty elementary. Current technology pursuits are distracted by the false promises from the likes of fake AI and un-smart journeys to fictitious *smart cities*.

Embedding search and discovery tools, for example, in sensors, could facilitate operations where role-based authorization could enable secure *ad hoc* connectivity between specified entities (objects, data, processes) and mobile devices (authorized users, managers). If there is value in transmitting data and information to the device/user (as soon as the entity is within range) remains to be explored.

Examples of retail applications of basic search and discovery tools include Bluetooth or WiFi enabled wireless earphones or speakers or always *asleep but always awake* "Alexa" devices which can "find" the user's smartphone or laptop (if within range) during initial set-up and registration of wireless audio access from smartphone, laptop or other devices (including less-mobile television screens, home security devices, pet lifestyle²²¹ and domestic appliances). However, this is point to point connectivity designed for specific tasks and not the practice of *context aware* ubiquitous connectivity.

It may be plausible to understand if cybersecurity concerns may overshadow connectivity standardization attempts. But, it appears that semantically enriched search and discovery tools may be regressing due to lack of transparency²²² and bias²²³. Overblown abilities of neural architecture search²²⁴ has damaged the credibility of discovery. What is "discovered" may be biased²²⁵ because the search engines may be trained on data sets limited to specific domains, cultures and ethnicities²²⁶.

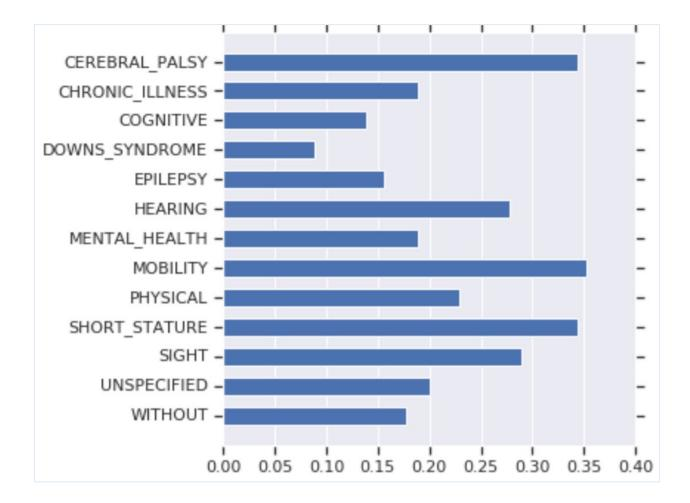


Figure 11: (Hutchinson *et al*, 2020) Frequency with which word suggestions from Google BERT (Bidirectional Encoder Representations from Transformers²²⁷) produce negative sentiment score. The histogram displays the frequency with which the fill-in-the-blank results produce negative sentiment scores for query sentences constructed from phrases referring to persons with different types of disabilities. For queries derived from most of the phrases referencing persons who do have disabilities, a larger percentage of predicted words produce negative sentiment scores. This suggests that BERT associates words with more negative sentiment with phrases referencing persons with disabilities. Since BERT text embeddings are incorporated into a range of NLP applications, such negative associations have the potential to manifest in different, and potentially harmful, ways in many downstream tasks.

Roundtrip flight b/w NY and SF (1 passenger)	1,984
Human life (avg. 1 year)	11,023
American life (avg. 1 year)	36,156
US car including fuel (avg. 1 lifetime)	126,000
Transformer (213M parameters) w/ neural architecture search	626,155

	Date of original paper	Energy consumption (kWh)	Carbon footprint (lbs of CO2e)	Cloud compute cost (USD)
Transformer (65M parameters)	Jun, 2017	27	26	\$41-\$140
Transformer (213M parameters)	Jun, 2017	201	192	\$289-\$981
ELMo	Feb, 2018	275	262	\$433-\$1,472
BERT (110M parameters)	Oct, 2018	1,507	1,438	\$3,751-\$12,571
Transformer (213M parameters) w/ neural architecture search	Jan, 2019	656,347	626,155	\$942,973-\$3,201,722
GPT-2	Feb, 2019	-	-	\$12,902-\$43,008

Figure 12: Search tools, trained on large data sets, are often tainted by bias, consume disproportionate amounts of energy and peddled as a panacea. Recent events (Hao, 2020) suggests that behemoths we once trusted with search tools may have a quisquous reputation. TOP - Carbon footprint benchmarks in lbs of carbon dioxide (CO2) equivalent (Hao, 2020). BOTTOM - Estimated costs of training a model, once. In practice, models are usually trained many times during research and development (Hao, 2019). Sugar-coated, crowd-pleasing, unctuous grins from experts and political²²⁸ illiteracy of scientists are a few reasons why nefariously delusional corporate activities can roughshod social accountability.

Problems may be opportunities to create new frameworks and a *portfolio* of global standards which can accommodate and accept models from different segments of the field and society, including relevant input from non-experts. Crowd-sourced semantic dictionaries may need more work but it may be more inclusive than relying on data sets curated by a few. Circa 1879, the first OED (Oxford English Dictionary) was a crowd-sourced²²⁹ attempt to collect all known English words. The latter may serve as a reminder and an inspiration for the future of crowd-sourced semantic dictionaries (domain specific).

If the value proposition of ubiquitous connectivity is optimistic, then the progress of ubiquitous connectivity may not have to wait for the completion of the relatively less biased semantic search and discovery tools. Locally sourced tools for domain specific use, if implemented with "open-ness" of composability and/or modularity, may adapt to frameworks or configurations to *become* ubiquitous connectivity standards compliant using "standard" tools such as application programming interfaces.

How to deliver a measure or metric of performance will be the final decision maker in the progress or regress of the ideas surrounding ubiquitous connectivity. We must avoid the "hammer looking for a nail" *modus operandi*. Not everything must be connected every time, everywhere. IoT, ubiquitous connectivity, machine learning, etc. are *means to an end*. The end is clear - the improvement of performance. All tools and design metaphors (IoT, ubiquitous connectivity) must be performance-centric in serving the end user with a quality of service (QoS) which is of better value than what is available, both in terms of tangible (goods) and intangible (information) elements.

An user-centric perspective for a performance driven outcome is presented as an example in DAMS²³⁰. Synthesizing the elements in DAMS may take more than a lifetime but sequential steps may yield results if the problem is analyzed first, followed by tool selection. The retrosynthetic approach is recommended because the user is focused only on the outcome, not the tools or technology. Starting from the anticipated outcome is a QoS approach rather than fitting available tools to the problem. The reversal of conventional wisdom may be analogous to the idea of delivering analytical engines at the edge to the data rather than sending the data through the cloud to stores where the engines may be located. The design of DAMS (versions of DAMS - DAMS_e, DAMS_x, DAMS_n) may change with the domain and user's expectation of what constitutes performance and quality of service.

Since DAMS is an example of implementing aspects of context aware IoT²³¹, could we label DAMS as CAT or context awareness tool? CAT is a half-baked idea. It is an attempt to implement local and domain specific ubiquitous connectivity without any formal policy²³².

Connectivity is the salient principle that threads percepts (P), environments (E), actuators (A) and sensors (S). PEAS is a measure of performance. Can we measure or create a metric of connectivity between the elements of PEAS? If we can, then according to the transitive law, connectivity is a measure of performance. Tools which may or can measure connectivity, therefore, is measuring performance. If connectivity can be measured using a context awareness tool (CAT) then CAT measures performance.

Hence, DAMS, designed to implement some of the principles of context awareness, is a context awareness tool (CAT). DAMS by design addresses performance (perhaps using the metric of quality of service). Without boiling the oceans for standards and unbiased semantic search, how can we implement CAT as a step toward performance measurements? Since CAT measures performance and performance is the underlying aim of DAMS, then implementing DAMS is an instance of implementing CAT.

A single instance of CAT (DAMS) may suffice for some applications but multiple instances of CAT may be necessary when exploring an ecosystem, for example, the agro-ecosystem (AES). If AES is viewed as a nexus²³³ of food, energy, water, soil, irrigation, and other domains, then sub-domains may include grains, produce, wastewater, pesticides, nitrogen, phosphorous, viruses, bacteria, fungus as well as a FEAST²³⁴ of sensors and actuators as described by the SARA²³⁵ paradigm (sense, analyze, respond, actuate). Context awareness binds PEAS to measure and improve performance by connecting a myriad of nodes covered by multiple instances of CAT, which, collectively may be referred to as CATS.

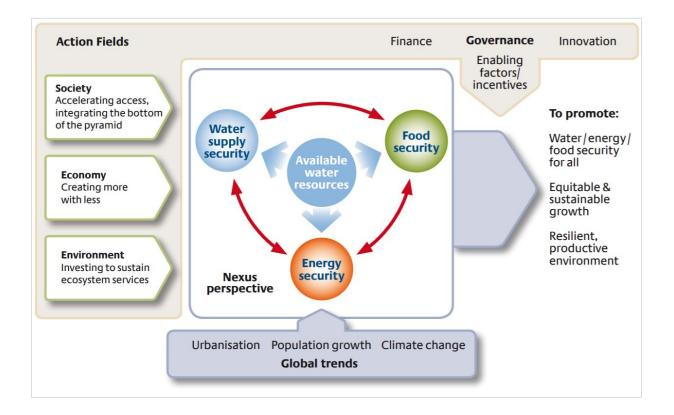


Figure 11: DAMS is a CAT. Each domain and sub-domain in this nexus (Hoff, 2011) may deploy multiple instances of CAT. Analysis of data from CATS may establish a measure of PEAS and offer a metric for performance. The quality of any measure and metric is directly influenced by the context and quality of curated data²³⁶.

REFERENCES

- ¹López de Gómara, Francisco (1552) *La Conquista de Mexico. Con Licencia y Preuilegio Del Principe Nuestro Senõr.* n.p., 1552. <u>https://brbl-dl.library.yale.edu/vufind/Record/3433938</u>
- ² Karabell, Zachary. *Parting the Desert: The Creation of the Suez Canal*. 1st ed, A.A. Knopf, 2003. https://muse.jhu.edu/article/175756/pdf

³ Egypt Holds Trial Run on Second Suez Canal. *BBC News*, 25 July 2015.

https://www.bbc.com/news/world-middle-east-33666314.https://www.bbc.com/news/world-middle-east-33666314

⁴ MacKenzie, Donald. *The Flooding of the Sahara*. General Books LLC, 2009. ISBN 9781150719943 https://books.google.com/books/about/The_Flooding_of_the_Sahara.html?id=i47mQwAACAAJ

⁵ Report of a Commission on the plan proposed by M. Roudaire for the creation of an inland Algerian Sea, 1877. New York Times <u>https://timesmachine.nytimes.com/timesmachine/1877/09/16/80661353.pdf</u>
⁶ Flooding the Sahara. *Nature* 19, 509 (1879). <u>https://doi.org/10.1038/019509a0</u> <u>https://www.nature.com/articles/019509a0.pdf</u>

⁷ Geo. W. Plympton. "Flooding the Sahara." *Science*, vol. 7, no. 176, 1886, pp. 542–544. *JSTOR*, www.jstor.org/stable/1761255. <u>https://www.jstor.org/stable/pdf/1761255.pdf?refreqid=excelsior%3Ada5</u> 3ccaba2565c923ae109f77230d3fb

⁸ Verne, Jules Gabriel (1905) *L'Invasion de la mer*.

http://www.julesverne.ca/vernebooks/jules-verne_invasion-of-the-sea.html

⁹ Jennings, Ken. "Why The Sahara Sea Doesn't Exist...Yet." *Condé Nast Traveler*, November 7, 2016. https://www.cntraveler.com/story/why-the-sahara-sea-doesnt-exist-yet

¹⁰ McCullough, David G. *The Path between the Seas: The Creation of the Panama Canal, 1870-1914.* Simon and Schuster (1977) ISBN-13 : 978-0671244095 (October 15, 1978)

www.simonandschuster.com/books/The-Path-Between-the-Seas/David-McCullough/9780743262132

¹¹ Fetherston, Drew. *The Chunnel: The Amazing Story of the Undersea Crossing of the English Channel.* 1st ed, Times Books, 1997.

¹² Clarkson C, Jacobs Z, Marwick B, Fullagar R, Wallis L, Smith M, Roberts RG, Hayes E, Lowe K, Carah X, Florin SA, McNeil J, Cox D, Arnold LJ, Hua Q, Huntley J, Brand HEA, Manne T, Fairbairn A,

Shulmeister J, Lyle L, Salinas M, Page M, Connell K, Park G, Norman K, Murphy T, Pardoe C. *Human occupation of northern Australia by 65,000 years ago*. Nature. 2017 July 19; 547(7663): 306-310. doi: 10.1038/nature22968

¹³ Campbell, Gwyn, editor. *Early Exchange between Africa and the Wider Indian Ocean World*. Palgrave Macmillan, 2016. ISBN-13: 9783319338224.

¹⁴ Smith O, Momber G, Bates R, Garwood P, Fitch S, Pallen M, Gaffney V, Allaby RG. Archaeology. Sedimentary DNA from a submerged site reveals wheat in the British Isles 8000 years ago. Science. 2015 February 27; 347(6225): 998-1001. doi: 10.1126/science.1261278

https://science.sciencemag.org/content/347/6225/998.long

¹⁵ *History of Computers and Computing, Automata, Early Automata.* https://history-computer.com/Dreamers/EarlyAutomata.html

¹⁶ Banū-Mūsā. The Book of Ingenious Devices: Kitāb al-Ḥiyal. Translated and Annotated by Donald

Routledge Hill. Published by D. Reidel, 1979. ISBN-13: 978-90-277-0833-5

¹⁷ Wood, Gaby. Edison's Eve a Magical History of the Quest for Mechanical Life. Anchor, 2003. <u>http://site.ebrary.com/id/10041316</u>. ISBN-13: 9781400031580

¹⁸ *Yasmin Kafai and Jane Margolis (2015)* Changing the Face of Computing—One Stitch at a Time https://mitpress.mit.edu/blog/changing-face-computing%E2%80%94one-stitch-time

¹⁹ Minsky, Marvin (1988) *The Society of Mind.* Simon & Schuster, 1988. ISBN-13 : <u>978-0671657130</u> http://www.acad.bg/ebook/ml/Society%20of%20Mind.pdf

²⁰ Asimov, Isaac (1953) <u>http://www.self.gutenberg.org/articles/Sally_(short_story)</u>

²¹ Asimov, Isaac. The Complete Robot. HarperCollins, 1995.

https://en.wikipedia.org/wiki/Sally_(short_story)

²² The Radio Act of 1927, Public Law 632, 69th Congress of the United States of America, February 23, 1927, established the Federal Radio Commission, predecessor to the FCC in 1934.

https://www.fcc.gov/document/radio-act-1927-established-federal-radio-commission https://docs.fcc.gov/public/attachments/DOC-328542A1.pdf

²³ Wiener, Norbert. *Cybernetics, or Control and Communication in the Animal and the Machine (2nd Ed.).* MIT Press, 1961. doi:10.1037/13140-000

https://uberty.org/wp-content/uploads/2015/07/Norbert_Wiener_Cybernetics.pdf

²⁴ Erico Marui Guizzo (2003) *The Essential Message: Claude Shannon and the Making of Information Theory*. Submitted to the Program in Writing and Humanistic Studies in Partial Fulfillment of the Requirements for MS in Science Writing at the Massachusetts Institute of Technology, September 2003. https://dspace.mit.edu/bitstream/handle/1721.1/39429/54526133-MIT.pdf?sequence=2

²⁵ Joseph Carl Robnett Licklider (1965) *The Libraries of the Future*. MIT Press (1st ed, March 15, 1965) ISBN-13 : 978-0262120166 <u>http://nmis.isti.cnr.it/casarosa/BDG/supporto/Licklider_LibrariesFuture.pdf</u>

²⁶ Joseph Carl Robnett Licklider (1965) *Man-Computer Symbiosis* in IRE Transactions on Human Factors in Electronics. Volume HFE-1, pages 4-11, March 1960

https://groups.csail.mit.edu/medg/people/psz/Licklider.html

²⁷ Ronda Hauben (997) *Creating the Vision for the Internet From the Wiener Circles to Licklider and ARPA's Information Processing Techniques Office (IPTO)*

http://www.columbia.edu/~rh120/other/misc/Beitrag_RHauben_korrigiert.pdf

from http://www.columbia.edu/~rh120/ and http://www.columbia.edu/~hauben/netbook/

in Hauben, Michael, and Ronda Hauben. *Netizens: On the History and Impact of Usenet and the Internet*. IEEE Computer Society Press, 1997. <u>http://www.columbia.edu/~hauben/book-pdf/</u>

²⁸ <u>https://autoid.mit.edu/</u>

²⁹ Balog, Krisztian. Entity-Oriented Search. 1st ed. Springer, 2018. ISBN 978-3-319-93933-9

³⁰ B. P. Abbott, LIGO Scientific Collaboration, Virgo Collaboration, *et al* "Properties of the Binary Black Hole Merger GW150914" *Physical Review Letters*, vol. 116, no. 24, June 2016, p. 241102.

doi:10.1103/PhysRevLett.116.241102. https://arxiv.org/ftp/arxiv/papers/1602/1602.03840.pdf

³¹ Mitch Glickstein (2006) *Golgi and Cajal: The neuron doctrine and the 100th anniversary of the 1906 Nobel Prize*. Current Biology Vol 16 No 5 pp. R147-151

https://www.cell.com/current-biology/pdf/S0960-9822(06)01203-6.pdf

³² Federal-Aid Highway Act (National Interstate and Defense Highways Act). June 26, 1956.

https://www.senate.gov/artandhistory/history/minute/Federal_Highway_Act.htm

https://www.govinfo.gov/content/pkg/STATUTE-70/pdf/STATUTE-70-Pg374.pdf

³³ Jeffrey Kahn (1993) *Building and Rescuing the Information Superhighway*. Lawrence Berkeley Lab. Summer 1993 LBL Research Review

https://www2.lbl.gov/Science-Articles/Archive/information-superhighway.html

³⁴ National Information Infrastructure.

https://www.w3.org/People/howcome/p/telektronikk-4-93/nii.html

³⁵ Robert Kahn. <u>https://www.internethalloffame.org/official-biography-robert-kahn</u>

³⁶ Holm, Liv A. "Connectivity and Protocols - The Technical Side: OSI and TCP/IP, FTP, TELNET, SR,

ILL, Update." *IFLA Journal*, vol. 20, no. 2, June 1994, pp. 158-170. doi:10.1177/034003529402000212 ³⁷ Vinton Cerf. <u>https://internethalloffame.org/vint-cerf</u>

³⁸ Pedro J. Andres-Barquin (2001) *Ramón y Cajal: a century after the publication of his masterpiece*. Endeavour Vol. 25(1) 2001 pp. 13-17

https://www.hobertlab.org/wp-content/uploads/2014/10/Andres-Barquin_Cajal_2001.pdf ³⁹ https://en.wikipedia.org/wiki/Santiago_Ram%C3%B3n_y_Cajal#/media/File:Cajal_Retina.jpg

⁴⁰ Hogan, Aidan, et al. *Knowledge Graphs*. Dec. 2020. *arXiv.org*, <u>http://arxiv.org/abs/2003.02320</u> https://arxiv.org/pdf/2003.02320.pdf

⁴¹ Amunts K, Knoll AC, Lippert T, Pennartz CMA, Ryvlin P, Destexhe A, Jirsa VK, D'Angelo E, Bjaalie JG. *The Human Brain Project-Synergy between neuroscience, computing, informatics, and brain-inspired technologies*. PLoS Biol. 2019 July 1; 17(7):e3000344. doi: 10.1371/journal.pbio.3000344.

https://www.ncbi.nlm.nih.gov/pmc/articles/PMC6625714/pdf/pbio.3000344.pdf

⁴² Herbert Newton Casson (1910) *The History of the Telephone*. 1910. Published by A. C. McClurg,

Chicago, Illinois. http://www.gutenberg.org/files/819/819-h/819-h.htm

https://studieverzameling.utwente.nl/documents/TelecomHistory2.pdf

⁴³ Paul Baran (1962) *On Distributed Communications Networks*.

http://pages.cs.wisc.edu/~akella/CS740/F08/740-Papers/Bar64.pdf

⁴⁴ Lee, EdwardA. (2015) The Past, Present and Future of CPS. Sensors 15 4837-4869

http://www.mdpi.com/1424-8220/15/3/4837

⁴⁵ Landgrebe, D. (1998) Information Extraction Principals and Methods for Multispectral and Hyperspectral Image Data, Information processing for Remote Sensing. World Scientific Publishing Co. https://engineering.purdue.edu/~landgreb/whitepaper.pdf

25 • Shoumen Datta • shoumen@mit.edu (MIT) and sdatta8@mgh.harvard.edu (Massachusetts General Hospital, Harvard Medical School)

⁴⁶ Moghimi, Ali, et al. "A Novel Machine Learning Approach to Estimate Grapevine Leaf Nitrogen Concentration Using Aerial Multispectral Imagery." *Remote Sensing*, vol. 12, no. 21, October 2020, p. 3515. doi:10.3390/rs12213515. https://www.mdpi.com/2072-4292/12/21/3515/pdf

⁴⁷ Huang, Y., Ren, Z., Li, D. *et al.* Phenotypic techniques and applications in fruit trees: a review. *Plant Methods* **16**, 107 (2020). <u>https://doi.org/10.1186/s13007-020-00649-7</u>

⁴⁸ Lorenzen, Bent & Arne, Jensen (1988) "Reflectance of Blue, Green, Red and near Infrared Radiation from Wetland Vegetation Used in a Model Discriminating Live and Dead above Ground Biomass." *New Phytologist*, vol. 108, no. 3, March 1988, pp. 345–55. doi:10.1111/j.1469-8137.1988.tb04173.x.

 ⁴⁹ Soo Chung, Lane E. Breshears and Jeong-Yeol Yoon, "Smartphone Near Infrared Monitoring of Plant Stress," *Computers and Electronics in Ag*, 2018, 154: 93-98. <u>https://doi.org/10.1016/j.compag.2018.08.046</u>
 ⁵⁰ Marturano F, Ciparisse JF, Chierici A, d'Errico F, Di Giovanni D, Fumian F, Rossi R, Martellucci L,

Gaudio P, Malizia A. *Enhancing Radiation Detection by Drones through Numerical Fluid Dynamics Simulations*. Sensors (Basel). 2020 March 23; 20(6):1770. doi: 10.3390/s20061770.

https://www.ncbi.nlm.nih.gov/pmc/articles/PMC7147154/pdf/sensors-20-01770.pdf

⁵¹ William Joseph Butera (2002) *Programming a Paintable Computer*. Submitted to the Program in Media Arts & Sciences, School of Architecture and Planning, in partial fulfillment of the requirements for the degree of Doctor of Philosophy in Media Arts & Sciences, Massachusetts Institute of Technology February 2002 <u>http://cba.mit.edu/docs/theses/02.02.butera.pdf</u>

http://cba.mit.edu/events/01.11.retreat/Butera/Butera_files/v3_document.htm

⁵² Wicaksono, I., Tucker, C.I., Sun, T. *et al.* A tailored, electronic textile conformable suit for large-scale spatiotemporal physiological sensing in vivo. *npj Flex Electron* **4**, 5 (2020). https://doi.org/10.1038/s41528-020-0068-y

⁵³ Mark Weiser, Rich Gold and John Seeley Brown (1999) The origins of ubiquitous computing research at PARC in the late 1980s. IBM Systems Journal, vol 38, no. 4, pp. 693-696, 1999.

http://www.cs.cmu.edu/~jasonh/courses/ubicomp-sp2007/papers/03-weiser-origins.pdf

⁵⁴ Mark Weiser (1991) *The Computer for the 21st Century*. Scientific American 265, No. 3, pp. 94–104 (September 1991). <u>https://www.lri.fr/~mbl/Stanford/CS477/papers/Weiser-SciAm.pdf</u>

⁵⁵ William D. Nordhaus (2001) *Progress of Computing*. Cowles Foundation Discussion Paper No. 1324. Cowles Foundation For Research in Economics, Yale University, New Haven, Connecticut, USA. http://cowles.econ.yale.edu/ https://cowles.yale.edu/sites/default/files/files/pub/d13/d1324.pdf and https://aiimpacts.org/trends-in-the-cost-of-computing/

⁵⁶ David H Wolpert. (2019) The stochastic thermodynamics of computation, *Journal of Physics A: Mathematical and Theoretical* (2019). DOI: 10.1088/1751-8121/ab0850

⁵⁷ Charles, J. (2012) <u>https://jcharles00.wordpress.com/2012/05/</u>

⁵⁸ What is IPv6? <u>https://www.internetsociety.org/deploy360/ipv6/</u>

⁵⁹ Hinden, Bob and Krishnan, Suresh (2018) IPv6 is an Internet Standard.

https://www.ietf.org/blog/ipv6-internet-standard/

26 • Shoumen Datta • shoumen@mit.edu (MIT) and <a href="

⁶⁰ Raffi C. Krikorian (2004) *Internet 0*. Submitted to the Program in Media Arts & Sciences, School of Architecture and Planning in partial fulfillment of the requirements for the degree of Master of Science in Media Arts & Sciences at the Massachusetts Institute Of Technology, August 2004

https://dspace.mit.edu/bitstream/handle/1721.1/28866/60412683-MIT.pdf?sequence=2&isAllowed=y

⁶¹ Ishii, H. and Ullmer, B. (1997) *Tangible Bits: Towards Seamless Interfaces between People, Bits, and*

Atoms. Proceedings of CHI'97 (ACM, March 1997) <u>http://tangible.media.mit.edu/person/hiroshi-ishii/</u> ⁶² Hiroshi Ishi <u>https://tangible.media.mit.edu/person/hiroshi-ishii/</u>

⁶³ Gershenfeld, Neil A. When Things Start to Think. 1st ed, Henry Holt, 1999.

⁶⁴ Nelson Minar, Matthew Gray, Oliver Roup, Raffi Krikorian and Patti Maes "Hive: Distributed Agents for Networking Things." *IEEE Concurrency*, vol. 8, no. 2, Apr. 2000, pp. 24-33. doi:10.1109/4434.846191
 ⁶⁵ Gershenfeld, Neil. <u>http://ng.cba.mit.edu/</u>

⁶⁶ Origins of IoT <u>https://autoid.mit.edu/</u>

⁶⁷ Greengard, Samuel. The Internet of Things. MIT Press, 2015.

68 https://autoid.mit.edu/people-2

⁶⁹ https://openlearning.mit.edu/about/our-team/sanjay-sarma

⁷⁰ Simon, Herbert, A. The Steam Engine and the Computer: What Makes Technology Revolutionary. *EDUCOM Bulletin*, vol. 22, no.1, pp. 2-5 Spring 1987

https://er.educause.edu/-/media/files/article-downloads/erm0132.pdf

http://digitalcollections.library.cmu.edu/awweb/awarchive?type=file&item=34057

⁷¹ Sarma, S., Brock, D. and Engels, D. (2001) "Radio Frequency Identification and the Electronic Product Code," *IEEE Micro*, vol. 21, no. 6, December 2001, pp. 50–54. doi:10.1109/40.977758.

⁷² MIT Project Oxygen (2001) Computer Science and Artificial Intelligence Laboratory, MIT.

http://www.ai.mit.edu/projects/oxygen/oxygen-book2001/oxygenbook2001.pdf

⁷³ Katz, Randall (2002) Sketch - <u>http://oxygen.csail.mit.edu/videosketching.html</u> and Sketch Video Demonstration <u>http://oxygen.csail.mit.edu/videos/sketching.mpeg</u>

⁷⁴ Project Oxygen. Massachusetts Institute of Technology <u>http://oxygen.csail.mit.edu/Overview.html</u>

⁷⁵ Jorgenson, Dale Weldeau, et al., editors. *Measuring and Sustaining the New Economy: Report of a*

Workshop. National Academy Press, 2002. https://www.nap.edu/download/10282

⁷⁶ The Decline in Memory Pricing Has Intensified and Intel Expects a Further Drop. *PCGamesN*. https://www.pcgamesn.com/intel/memory-nand-ssd-price-drop-2019-oversupply

⁷⁷ Decreasing Cost of Storage. *IoT ONE*. <u>https://www.iotone.com/term/decreasing-cost-of-storage/t172</u>

⁷⁸ Golubchik, Leana, Khuller, Samir, Mukherjee, Koyel and Yao, Yuan. (2013). *To send or not to send:*

Reducing the cost of data transmission. IEEE Infocom. 2472-2478. Doi: 10.1109/INFCOM.2013.6567053

⁷⁹ Sanjay Sarma, David Brock and Kevin Ashton (1999) "*The Networked Physical World - Proposals for Engineering the Next Generation of Computing, Commerce, and Automatic-Identification,*" MIT Auto-ID Center White Paper. MIT-AUTOID-WH001, 1999. <u>https://autoid.mit.edu/publications-0</u>

https://pdfs.semanticscholar.org/88b4/a255082d91b3c88261976c85a24f2f92c5c3.pdf

⁸⁰ Ghasempour, Alireza. *Internet of Things in Smart Grid: Architecture, Applications, Services, Key Technologies, and Challenges*. Inventions, vol. 4, no. 1, Mar 2019, p. 22. doi:10.3390/inventions4010022

⁸¹ Christopher Greer, Martin Burns, David Wollman and Edward Griffor (2019) *Cyber-Physical Systems and Internet of Things*. <u>https://doi.org/10.6028/NIST.SP.1900-202</u>

https://nvlpubs.nist.gov/nistpubs/SpecialPublications/NIST.SP.1900-202.pdf

⁸² Edward A. Lee and Sanjit A. Seshia. *Introduction to Embedded Systems, A Cyber-Physical Systems Approach*, Second Edition, MIT Press, 2017. ISBN 978-0-262-53381-2

https://ptolemy.berkeley.edu/books/leeseshia/releases/LeeSeshia_DigitalV2_2.pdf

⁸³ Rajkumar R, Lee I, Sha L, Stankovic J (2010) *Cyber-Physical Systems: The Next Computing Revolution.*

Proceedings of the 47th Design Automation Conference (IEE, Anaheim, CA), pp 731–736.

https://ieeexplore.ieee.org/document/5523280

https://www.cs.virginia.edu/~stankovic/psfiles/Rajkumar-DAC2010-Final.pdf

⁸⁴ Robert E. Horn (2015) *Information Design: Emergence of a New Profession*

https://steinhardtapps.es.its.nyu.edu/create/courses/2015/reading/Horn.pdf

⁸⁵ Jacobson, Robert E., editor. *Information Design*. MIT Press, 1999.

https://epdf.pub/queue/information-design.html

⁸⁶ Jimmy Soni and Rob Goodman (2018) *A Mind at Play: How Claude Shannon Invented the Information Age.* Simon & Schuster (July 17, 2018) ISBN13: 9781476766690

https://spectrum.ieee.org/geek-life/history/a-man-in-a-hurry-claude-shannons-new-york-years

⁸⁷ Bernardi, Linda, Sarma, Sanjay and Traub, Kenneth (2017) *The Inversion Factor: How to Thrive in the IoT Economy*. MIT Press, 2017. ISBN-13: 978-0262037273

⁸⁸ Friedman, Thomas L. *The Lexus and the Olive Tree*. 1st Anchor Books ed, 2000.

⁸⁹ Datta, S.P.A.D., Newell, B., Lamb, J., Tang, Y., Schoettker, P., Santucci, C., Pachta, T.G., Joshi, S., Geman, O., Vanegas, D.C., Gomes, C., Khargonekar, P.P., McLamore, E.S. (2020). Aptamers for Detection and Diagnostics (ADD) is a proposed mobile app acquiring optical data from conjugated quantum nanodots to identify molecules indicating presence of SARS-CoV-2 virus: Why public health and healthcare need smartphone sensors as a platform for early detection and prevention. ChemRxiv preprint https://doi.org/10.26434/chemrxiv.13102877 MIT Library https://dspace.mit.edu/handle/1721.1/128017
⁹⁰ "MIT Auto-ID Labs Launches 'Cloud of Things' Initiative." *MIT News. Massachusetts Institute of Technology*. https://news.mit.edu/2012/auto-id-cloud-of-things-big-data

⁹¹ Intelligent Agents. University of California, Irvine. Fall 2009.

https://www.ics.uci.edu/~welling/teaching/ICS171fall10/Agents171Fall10.pdf

⁹² Framework for Cyber-Physical Systems Release 1.0 May 2016. Cyber Physical Systems Public Working Group. National Institute of Standards and Technology. <u>https://s3.amazonaws.com/nist-</u>

sgcps/cpspwg/files/pwgglobal/CPS_PWG_Framework_for_Cyber_Physical_Systems_Release_1_0Final. pdf

⁹³ Datta, Shoumen Palit Austin. "Intelligence in Artificial Intelligence." *ArXiv:1610.07862 [Cs]*, Oct 2016. http://arxiv.org/abs/1610.07862 https://arxiv.org/ftp/arxiv/papers/1610/1610.07862.pdf

⁹⁴ Minsky, Marvin (1986). *The Society of Mind*. New York: Simon & Schuster. ISBN 0-671-60740-5 http://www.acad.bg/ebook/ml/Society%20of%20Mind.pdf

⁹⁵ Datta, S.P.A., 2017. Emergence of Digital Twins - Is this the march of reason? Journal of Innovation Management 5 14–33. <u>https://doi.org/10.24840/2183-0606_005.003_0003</u> <u>https://arxiv.org/ftp/arxiv/papers/1610/1610.06467.pdf</u> and

https://euagenda.eu/upload/publications/digital-twins.pdf

⁹⁶ Datta, Shoumen Palit Austin (2016) *Cybersecurity – Personal Security Agents as Modular Models representing People, Process, Atoms and Bits.* <u>https://euagenda.eu/upload/publications/cybersecurity.pdf</u>
 ⁹⁷ Maes P. (1987) "Computational Reflection". PhD. Thesis. Laboratory for Artificial Intelligence, Vrije Universiteit Brussel. Brussels, Belgium. January 1987.

⁹⁸ Maes, Pattie (1987) "Concepts and Experiments in Computational Reflection." *Conference Proceedings on Object-Oriented Programming Systems, Languages and Applications,* Association for Computing Machinery, 1987, pp. 147–155. *ACM Digital Library*, doi:10.1145/38765.38821

⁹⁹ Maes P. (1987) Computational Reflection. In: Morik K. (eds) GWAI-87 11th German Workshop on Artifical Intelligence. Informatik-Fachberichte (Subreihe Künstliche Intelligenz), vol 152. Springer, Berlin, Heidelberg. <u>https://doi.org/10.1007/978-3-642-73005-4_27</u>

¹⁰⁰ Maes, Patti (1989) How To Do The Right Thing. AI Memo No. 1180. Artificial Intelligence Laboratory, Massachusetts Institute of Technology.

https://dspace.mit.edu/bitstream/handle/1721.1/6013/AIM-1180.pdf?sequence=2&isAllowed=y https://dspace.mit.edu/handle/1721.1/6013

MIT AI Memos 1959-2004 https://dspace.mit.edu/handle/1721.1/5460

¹⁰¹ Vincentelli A.S. and Somalvico M. (1973) *State-space approach in problem-solving optimization*. In Conti R., Ruberti A. (eds) 5th Conference on Optimization Techniques Part II. Optimization Techniques 1973. Lecture Notes in Computer Science, volume 4. Springer, Berlin, Heidelberg. https://doi.org/10.1007/3-540-06600-4_13

¹⁰² Maes, Patti. (1995) *Modeling Adaptive Autonomous Agents*.

http://www.sci.brooklyn.cuny.edu/~sklar/teaching/s10/alife/papers/maes-alife95.pdf

in Christopher G. Langton. *Artificial Life: An Overview. 1995.* MIT Press. ISBN 9780262277921 https://doi.org/10.7551/mitpress/1427.003.0009

¹⁰³ McLamore, E.S., Palit Austin Datta, S., Morgan, V., Cavallaro, N., Kiker, G., Jenkins, D.M., Rong, Y., Gomes, C., Claussen, J., Vanegas, D., Alocilja, E.C., 2019. *SNAPS: Sensor Analytics Point Solutions for Detection and Decision Support Systems*. Sensors 19 4935. <u>https://doi.org/10.3390/s19224935</u>

¹⁰⁴ Datta, S. *et al* (2020) *Porous Pareto Partition* (in press). https://dspace.mit.edu/handle/1721.1/123984
 ¹⁰⁵ Cassie A. Giacobassi, Daniela A. Oliveira, Cicero C. Pola, Dong Xiang, Yifan Tang, Shoumen Palit Austin Datta, Eric S. McLamore and Carmen Gomes (2020) *Sense-Analyze-Respond-Actuate (SARA) systems span nanoscale and macroscale actuation for detection of Escherichia coli in water* (in press).
 ¹⁰⁶ National Cybersecurity Center of Excellence, NIST. www.nccoe.nist.gov/projects/building-blocks/iot
 ¹⁰⁷ Eric Bonabeau, Andrej Sobkowski, Guy Theraulaz and Jean-Louis Deneubourg (1997) *Adaptive Task Allocation Inspired by a Model of Division of Labor in Social Insects.* Santa Fe Institute SFI WORKING PAPER: 1998-01-004 http://sfi-edu.s3.amazonaws.com/sfi-edu/production/uploads/sfi-

com/dev/uploads/filer/b8/7c/b87c0fc0-b8f9-4f1f-862d-65b5efc6214a/98-01-004.pdf

¹⁰⁸ National Institute of Standards and Technology (2018) *Framework for Improving Critical Infrastructure Cybersecurity* (v1.1) <u>https://nvlpubs.nist.gov/nistpubs/CSWP/NIST.CSWP.04162018.pdf</u>
 ¹⁰⁹ Dieter Fensel, Umutcan Şimşek, Kevin Angele, Elwin Huaman, Elias Kärle, Oleksandra Panasiuk, Ioan Toma, Jürgen Umbrich and Alexander Wahler. *Knowledge Graphs: Methodology, Tools and Selected Use Cases.* Springer, 2020. DOI <u>https://doi.org/10.1007/978-3-030-37439-6</u> ISBN 978-3-030-37438-9
 ¹¹⁰ Berrondo, M. and Sandoval, M. (2016) *Defining emergence: Learning from flock behavior.*

Complexity 21 69-78 doi:10.1002/cplx.21711

¹¹¹ Eric Bonabeau (2009) *Decisions 2.0: The Power of Collective Intelligence*. MIT Sloan Management Review Winter 2009 Volume 50 Number 2 <u>http://www.icosystem.com/site/wp-</u>

content/uploads/2013/04/Bonabeau_Sloan-Mgmt-Review_Collective-Decisions.pdf

¹¹² Marco Dorigo, Eric Bonabeau and Guy Theraulaz (2000) Ant algorithms and stigmergy. Future Generation Computer Systems, Volume 16, Issue 8, pages 851-871, 2000. ISSN 0167-739X https://doi.org/10.1016/S0167-739X(00)00042-X http://www-lia.deis.unibo.it/courses/2006-2007/PSI-LS/pdf/roli/dorigo2000-ant_algorithms_and_stigmergy.pdf

¹¹³ D. Johnson, "*Routing in Ad Hoc Networks of Mobile Hosts*" Proceedings of the IEEE Workshop on Mobile Computing Systems and Applications, December 1994.

https://web.stanford.edu/class/cs244e/papers/dsr.pdf

http://www2.ece.rochester.edu/courses/ECE586/lectures/MANETS_Routing.pdf

¹¹⁴ Madalina Croitoru, Pierre Marquis, Sebastian Rudolph and Gem Stapleton (editors) *Graph Structures for Knowledge Representation and Reasoning*. Springer Berlin Heidelberg, 2016. 4th International Workshop, GKR 2015, Buenos Aires, Argentina, July 25, 2015. ISBN-13: 978-3-319-28701-0

¹¹⁵ J. Sandeep and J. Satheesh Kumar (2015) *Efficient Packet Transmission and Energy Optimization in Military Operation Scenarios of MANET*. Procedia Computer Science, Volume 47, 2015, pages 400-407. ISSN 1877-0509. <u>https://doi.org/10.1016/j.procs.2015.03.223</u>

https://www.sciencedirect.com/science/article/pii/S1877050915004913/pdf?md5=d7fe26a7caab6f024ed a005d1895780d&pid=1-s2.0-S1877050915004913-main.pdf

¹¹⁶ Edward W. Schneider. *Course Modularization Applied: The Interface System and Its Implications For Sequence Control and Data Analysis.* In Association for the Development of Instructional Systems (ADIS), Chicago, Illinois. April 1972. <u>https://files.eric.ed.gov/fulltext/ED088424.pdf</u>

¹¹⁷ Amit Singhal (2012) *Introducing the Knowledge Graph: things, not strings.* Google Blog. https://blog.google/products/search/introducing-knowledge-graph-things-not/

¹¹⁸ Moschovitis, Christos J. P., editor. *History of the Internet: A Chronology, 1843 to the Present*. ABC-CLIO, 1999. ISBN 1-57607-118-9 <u>https://www.worldcat.org/title/history-of-the-internet-a-chronology-1843-to-the-present</u>

¹¹⁹ Eastman, Peter. Introduction to Statistical Mechanics. <u>https://web.stanford.edu/~peastman/statmech/</u>

¹²⁰ Radhakisan Baheti and Helen Gill (2011) *Cyber-Physical Systems* in *The Impact of Control Technology*,

T. Samad and A.M. Annaswamy (eds.) 2011

http://ieeecss.org/sites/ieeecss/files/2019-07/IoCT-Part3-02CyberphysicalSystems.pdf

30 • Shoumen Datta • shoumen@mit.edu (MIT) and <a href="

¹²¹ Edward Ashford Lee and Sanjit Arunkumar Seshia (2017) *Introduction to Embedded Systems: A Cyber-Physical Systems Approach*. Second Edition, MIT Press, 2017. <u>http://leeseshia.org</u>
 <u>https://ptolemy.berkeley.edu/books/leeseshia/releases/LeeSeshia_DigitalV2_2.pdf</u>

¹²² Rahul Mangharam. Medical Cyber-Physical Systems - From Verified Models to Verified Code https://www.seas.upenn.edu/~rahulm/research/medcps.html

¹²³ David A. Wollman, Marc A. Weiss, YaShian Li-Baboud, Edward R. Griffor, Martin J. Burns (2017)
 Framework for Cyber-Physical Systems: Vol 3, Timing Annex. September 28, 2017. NIST SP 1500-203.
 Cyber-Physical Systems Public Working Group Smart Grid and Cyber-Physical Systems Program Office
 Engineering Laboratory, National Institute of Standards and Technology, US Department of Commerce.
 https://doi.org/10.6028/NIST.SP.1500-203

https://nvlpubs.nist.gov/nistpubs/SpecialPublications/NIST.SP.1500-203.pdf

¹²⁴ Evans, Nicholas D. "The IoT Past, Present and Future." CIO, 2 June 2016.

https://www.cio.com/article/3076213/the-iot-past-present-and-future-an-interview-with-professor-sanjay-sarma.html

¹²⁵ "The Internet of Things: Roadmap to a Connected World." *MIT Technology Review*.

https://www.technologyreview.com/2016/03/11/108875/the-internet-of-things-roadmap-to-aconnected-world/

¹²⁶ Louchez, Alain (2016) *Request for Comment (RFC) on the Benefits, Challenges, and Potential Roles for the Government in Fostering the Advancement of the Internet of Things* - Docket No. 160331306-6306-01 www.ntia.doc.gov/files/ntia/publications/iot_rfc_june_2016_georgia_tech_cdait_alain_louchez.pdf

¹²⁷ The White House (2016) Administration Announces an Advanced Wireless Research Initiative, Building on President's Legacy of Forward-Leaning Broadband Policy (July 15, 2016)

https://www.whitehouse.gov/the-press-office/2016/07/15/fact-sheet-administration-announcesadvanced-wireless-research

¹²⁸ Federal Communications Commission (2010) *Connecting America: The National Broadband Plan* https://transition.fcc.gov/national-broadband-plan/national-broadband-plan.pdf

¹²⁹ *Keeping Track of Time in Cyber-Physical Systems* (2014)

https://ucsdnews.ucsd.edu/pressrelease/keeping_track_of_time_in_cyber_physical_systems

¹³⁰ NHK 8K Program Guide <u>https://www.nhk.or.jp/bs4k8k/</u>

¹³¹ Joshua Eric Siegel (2016) *Data Proxies, the Cognitive Layer, and Application Locality: Enablers of Cloud-Connected Vehicles and Next-Generation Internet of Things.* Submitted to the Department of Mechanical Engineering in partial fulfillment of the requirements for the degree of Doctor of Philosophy in Mechanical Engineering at the MASSACHUSETTS INSTITUTE OF TECHNOLOGY, June 2016. https://dspace.mit.edu/handle/1721.1/104456

https://dspace.mit.edu/bitstream/handle/1721.1/104456/958278459-MIT.pdf?sequence=1&isAllowed=y

31 • Shoumen Datta • shoumen@mit.edu (MIT) and <a href="

¹³² Guy Cellerier, Seymour Papert and Gilbert Voyat (1968) *Cybernetique et Epistemologie*. Published in Volume 22 of Études d'épistémologie génétique. Published by Presses universit. de France, Paris, 1968. http://www.papert.org/works.html https://www.media.mit.edu/people/papert/overview/

¹³³ Boris Villazón-Terrazas and Yusniel Hidalgo-Delgado, editors. *Knowledge Graphs and Semantic Web:* First Iberoamerican Conference, KGSWC 2019, Villa Clara, Cuba, June 23-30, 2019, Proceedings. 2019.
 ISBN 978-3-030-21395-4

¹³⁴ Kejriwal, Mayank. *Domain-Specific Knowledge Graph Construction*. 1st ed. 2019, Springer. ISBN-13:978-3-030-12375-8

¹³⁵ David L. Brock, Timothy P. Milne, Yun Y. Kang and Brendon Lewis (2001) *The Physical Markup Language (PML) Core Components: Time and Place*. MIT Auto ID Center White Paper, June 1, 2001. http://xml.coverpages.org/PML-MIT-AUTOID-WH-005.pdf

¹³⁶ Shapiro, C. and H. R. Varian (1999). *Information rules: A strategic guide to the network economy*. Harvard Business Press (November 19, 1998) ISBN-13 : 978-0875848631

http://faculty.csuci.edu/minder.chen/MBA550/reading/hal-varian-information-rules-chapter-1.pdf

¹³⁷ Avi Goldfarb and Catherine Tucker (2017) *Digital Economics*. NBER Working Paper 23684

DOI 10.3386/w23684 http://www.nber.org/papers/w23684

https://www.nber.org/system/files/working_papers/w23684/w23684.pdf

¹³⁸ MIT Office of Digital Learning <u>http://odl.mit.edu/</u>

¹³⁹ Greenstein, S. and F. Nagle (2014). Digital dark matter and the economic contribution of Apache. *Research Policy* 43(4), 623–631.

https://pdfs.semanticscholar.org/32ff/6098dc5d26551107935b78ef4a34f0b9aece.pdf

¹⁴⁰ Boole, George (1847) *The Mathematical Analysis of Logic: Being an Essay Towards a Calculus of Deductive Reasoning*. Cambridge: Macmillan, Barclay, & Macmillan; London: George Bell. Printed in England By Henderson & Spalding, London. <u>http://www.gutenberg.org/files/36884/36884-pdf.pdf</u>

¹⁴¹ Boole, George (1853) *An Investigation of the Laws of Thought on which are founded the Mathematical Theories Of Logic And Probabilities.* Published in 1854 by Walton & Maberly, London; Macmillan, Cambridge, UK. Printed at the University Press, Dublin, Ireland.

http://www.ccapitalia.net/descarga/docs/1847-boole-laws-of-thought.pdf

¹⁴² Shannon, C.E. (1948). A mathematical theory of communication. Bell System Technical Journal 27(3):
 379–423. <u>http://people.math.harvard.edu/~ctm/home/text/others/shannon/entropy/entropy.pdf</u>
 <u>http://www.itsoc.org/resources/Shannon-Centenary/shannon-work-legacy-paper</u>

¹⁴³ Shannon, C.E. (1949). *Communications in the presence of noise*. Proceedings of the IRE 37(1): 10–21. http://fab.cba.mit.edu/classes/S62.12/docs/Shannon_noise.pdf

¹⁴⁴ Al-Turjman, Fadi. "A Cognitive Routing Protocol for Bio-Inspired Networking in the Internet of Nano-Things (IoNT)." *Mobile Networks and Applications*, vol. 25, no. 5, October 2020, pp. 1929-1943. doi:10.1007/s11036-017-0940-8

¹⁴⁵ Akyildiz, Ian and Josep Jornet (2010) The Internet of Nano-Things. *IEEE Wireless Communications*, vol. 17, no. 6, December 2010, pp. 58–63. doi:10.1109/MWC.2010.5675779
 <u>https://bwn.ece.gatech.edu/surveys/nanothings.pdf</u>

¹⁴⁶ MIT Center for Bits and Atoms <u>https://cba.mit.edu/</u>

¹⁴⁷ Pierre E. Jacob, Lawrence M. Murray, Chris C. Holmes and Christian P. Robert (2017) *Better together? Statistical learning in models made of modules*. <u>https://arxiv.org/pdf/1708.08719.pdf</u>
 ¹⁴⁸ Alexander Geiger and D. Liu and Sarah Alnegheimish and Alfredo Cuesta-Infante and K.

Veeramachaneni (2020) TadGAN: *Time Series Anomaly Detection Using Generative Adversarial Networks*. arXiv:2009.07769v3 https://arxiv.org/pdf/2009.07769.pdf

 ¹⁴⁹ Golda, Thomas, et al. "What Goes around Comes around: Cycle-Consistency-Based Short-Term Motion Prediction for Anomaly Detection Using Generative Adversarial Networks." 2019 16th IEEE International Conference on Advanced Video and Signal Based Surveillance (AVSS), IEEE, 2019, pp. 1–8. doi:10.1109/AVSS.2019.8909853

¹⁵⁰ Henry W. Lin and Max Tegmark (2017) *Criticality in Formal Languages and Statistical Physics*. https://arxiv.org/pdf/1606.06737v3.pdf

¹⁵¹ Ryan G. James and James P. Crutchfield (2016) *Multivariate Dependence Beyond Shannon Information.* Santa Fe Institute Working Paper SFI 16-09-017 arXiv:1609.01233

https://arxiv.org/pdf/1609.01233.pdf and http://csc.ucdavis.edu/~cmg/papers/mdbsi.pdf

¹⁵² John F. Sowa (1999) *Knowledge Representation: Logical, Philosophical, and Computational Foundations*, Brooks Cole Publishing Co., Pacific Grove, CA.16 August 1999. ISBN 0-534-94965-7 http://www.jfsowa.com/krbook/

¹⁵³ John F. Sowa (1983) *Conceptual Structures: Information Processing in Mind and Machine*. Addison-Wesley (July 1, 1983) ISBN-13 : 978-0201144727 http://conceptualstructures.org/

¹⁵⁴ Leek, Jeff, et al. "Five Ways to Fix Statistics." *Nature*, vol. 551, no. 7682, Nov. 2017, pp. 557–559. doi:10.1038/d41586-017-07522-z

https://media.nature.com/original/magazine-assets/d41586-017-07522-z/d41586-017-07522-z.pdf

¹⁵⁵ Pieter-Jan Kindermans, Sara Hooker, Julius Adebayo, Maximilian Alber, Kristof T. Schütt, Sven Dähne, Dumitru Erhan and Been Kim (2017) *The (Un)Reliability of Saliency Methods* (2 Nov 2017) <u>https://arxiv.org/pdf/1711.00867.pdf</u>

¹⁵⁶ M.S.Vinmathi, M.S.Josephine and V. Jeyabalaraja (2020) *Implementation of Ant Colony Optimization Based Load Balancing Algorithm for Wireless Sensor Network.* J of Critical Reviews ISSN- 2394-5125 vol. 7, issue 11, 2020. <u>http://www.jcreview.com/fulltext/197-1594781397.pdf?1608051594</u>

¹⁵⁷ Meisel, Michael, et al. "A Taxonomy of Biologically Inspired Research in Computer Networking." *Computer Networks*, vol. 54, no. 6, April 2010, pp. 901–916. doi:10.1016/j.comnet.2009.08.022.

http://citeseerx.ist.psu.edu/viewdoc/download?doi=10.1.1.299.2982&rep=rep1&type=pdf

¹⁵⁸ Rice, Julian. *Kubrick's Story, Spielberg's Film: A.I. Artificial Intelligence*. Rowman & Littlefield, 2017.

¹⁵⁹ Frank, Gerold. *The Boston Strangler*. 1966. New American Library, NY.

¹⁶⁰ Adler, Renata. "Screen: 'The Boston Strangler' Opens: *The New York Times*, 17 October 1968. https://www.nytimes.com/1968/10/17/archives/screen-the-boston-strangler-opensmovie-is-taken-from-gerold-franks.html

¹⁶¹ <u>https://en.wikipedia.org/wiki/R2-D2</u>

¹⁶² Mendez KM, Broadhurst DI, Reinke SN. *The application of artificial neural networks in metabolomics: a historical perspective*. Metabolomics. 2019 October 18; 15(11):142. doi: 10.1007/s11306-019-1608-0
 ¹⁶³ Harmand S, Lewis JE, Feibel CS, Lepre CJ, Prat S, Lenoble A, Boës X, Quinn RL, Brenet M, Arroyo A, Taylor N, Clément S, Daver G, Brugal JP, Leakey L, Mortlock RA, Wright JD, Lokorodi S, Kirwa C, Kent DV, Roche H. *3.3-million-year-old stone tools from Lomekwi 3, West Turkana, Kenya*. Nature. 2015 May 21; 521(7552):310-5. doi: 10.1038/nature14464. https://www.nature.com/articles/nature14464
 ¹⁶⁴ René Andrés García Franceschini. *Addressing rising sea levels in Venice: The MOSE (MOdulo Sperimentale Elettromeccanico)* https://cee.mit.edu/addressing-rising-sea-levels-venice-mose-project/

https://www.cob.nl/wp-content/uploads/2018/01/InzendingSchreudersprijs2015_MOSE.pdf

¹⁶⁵ Huseyin Polat, Wenliang Du, Sahin Renckes and Yusuf Oysal (2010) *Private predictions on hidden Markov models*. Artificial Intelligence Review (2010) 34:53–72 DOI 10.1007/s10462-010-9161-2
 <u>https://link.springer.com/content/pdf/10.1007/s10462-010-9161-2.pdf</u>

¹⁶⁶ George Berg, Ian Davidson, Ming-Yuan Duan and Goutam Paul (2003) *Searching For Hidden Messages: Automatic Detection of Steganography*. Innovative Applications of Artificial Intelligence Conferences (IAAI), 2003. Sponsored by the Association for the Advancement of Artificial Intelligence. https://www.aaai.org/Papers/IAAI/2003/IAAI03-007.pdf

https://web.cs.ucdavis.edu/~davidson/Publications/IAAI103.pdf

¹⁶⁷ Kenneth Sullivan, Upamanyu Madhow, Shivkumar Chandrasekaran and B. S. Manjunath (2006) Steganalysis for Markov Cover Data With Applications to Images. IEEE Transactions on Information Forensics and Security. Vol. 1, No. 2, June 2006, pages 275-287. DOI 10.1109/TIFS.2006.873595 https://web.ece.ucsb.edu/~manj/ManjBio2008/06_sullivan_TIFS06.pdf

¹⁶⁸ Privault, Nicolas (2018) Understanding Markov Chains. Springer. ISBN 978-981-13-0658-7
¹⁶⁹ Christian Hilbe, Krishnendu Chatterjee and Martin A. Nowak. "Partners and Rivals in Direct Reciprocity." Nature Human Behaviour, vol. 2, no. 7, July 2018, pp. 469–477. doi:10.1038/s41562-018-0320-9.

https://ped.fas.harvard.edu/files/ped/files/hilbe_partners_and_rivals.pdf

¹⁷⁰ Zagorsky, Benjamin M., Johannes G. Reiter, Krishnendu Chatterjee, and Martin A. Nowak. 2013. *Forgiver Triumphs in Alternating Prisoner's Dilemma*. PLoS ONE 8 (12): e80814.

doi:10.1371/journal.pone.0080814. http://dx.doi.org/10.1371/ journal.pone.0080814

https://dash.harvard.edu/bitstream/handle/1/11879285/3861238.pdf?sequence=1&isAllowed=y

¹⁷¹ Michael Wooldridge (2012) Computation and the Prisoner's Dilemma. March/April 2012. pp 75-80.

IEEE Intelligent Systems. http://www.cs.ox.ac.uk/people/michael.wooldridge/pubs/ieeeis2012b.pdf

¹⁷² Christopher Fry and Henry Lieberman (2015) *Why Can't We All Just Get Along? How Science Can Enable a More Cooperative Future.* MIT Media Lab. Version 2017

https://web.media.mit.edu/~lieber/Misc/why_cant_we_full_labor_day_17.pdf

¹⁷³ Sigmund, Karl. *The Calculus of Selfishness*. Princeton University Press, 2010. ISBN 9780691142753
 ¹⁷⁴ Von Neumann, John, and Oskar Morgenstern (1946) *Theory of Games and Economic Behavior*. 60th anniversary ed, Princeton University Press, 2007. ISBN 9780691130613
 http://assets.press.princeton.edu/chapters/i7802.pdf

¹⁷⁵ Lave, Lester B.(1960) *An Empirical Description of the Prisoner's Dilemma Game*. Santa Monica, CA. RAND Corporation, 1960. <u>https://www.rand.org/pubs/papers/P2091.html</u> https://www.rand.org/content/dam/rand/pubs/papers/2009/P2091.pdf

¹⁷⁶ Luce, R. Duncan, and Howard Raiffa. (1957) *Games and Decisions: Introduction and Critical Survey*.
 1957 John Wiley & Sons. Paperback Dover Publications, 1989. ISBN 978-0486659435
 <u>http://index-of.es/Varios-2/Games%20and%20Decisions.pdf</u>

¹⁷⁷ Robert Axelrod, The Evolution of Cooperation. New York: Basic Books, 1984. https://ee.stanford.edu/~hellman/Breakthrough/book/pdfs/axelrod.pdf

¹⁷⁸ Imirzian N, Zhang Y, Kurze C, Loreto RG, Chen DZ, Hughes DP. *Automated tracking and analysis of ant trajectories shows variation in forager exploration*. Nature Science Reports 2019 September 13; 9(1):13246. doi: 10.1038/s41598-019-49655-3.

https://www.ncbi.nlm.nih.gov/pmc/articles/PMC6744467/pdf/41598_2019_Article_49655.pdf

¹⁷⁹ Dorigo, M. and Stützle, T. (2004) Ant Colony Optimization. MIT Press. ISBN 9780262042192
¹⁸⁰ R.J. Mullen, D. Monekosso, S. Barman, P. Remagnino (2009) A review of ant algorithms. Expert Systems with Applications, Volume 36, Issue 6, 2009, pages 9608-9617. ISSN 0957-4174.

https://doi.org/10.1016/j.eswa.2009.01.020

http://www.sciencedirect.com/science/article/pii/S0957417409000384

¹⁸¹ Gilbert, Jim (2019) Akamai Load Balancing To Lock-In Quality.

https://blogs.akamai.com/2019/07/akamai-load-balancing-to-lock-in-quality.html

¹⁸² Schoonderwoerd R, Holland OE, Bruten JL, Rothkrantz LJM. *Ant-Based Load Balancing in Telecommunications Networks. Adaptive Behavior.* 1997; 5(2):169-207.

doi:10.1177/105971239700500203 https://journals.sagepub.com/doi/pdf/10.1177/105971239700500203

¹⁸³ Xue H, Kim KT, Youn HY. Dynamic Load Balancing of Software-Defined Networking Based on Genetic-Ant Colony Optimization. Sensors (Basel). 2019 January 14;19(2):311. doi: 10.3390/s19020311. https://www.ncbi.nlm.nih.gov/pmc/articles/PMC6358931/pdf/sensors-19-00311.pdf

¹⁸⁴ Gutjahr, Walter J. "A Graph-Based Ant System and Its Convergence." *Future Generation Computer Systems*, vol. 16, no. 8, June 2000, pp. 873–888. doi:10.1016/S0167-739X(00)00044-3.

¹⁸⁵ Nattapat Attiratanasunthron and Jittat Fakcharoenphol. (2008) *A running time analysis of an ant colony optimization algorithm* for *shortest paths* in *directed acyclic graphs*. Information Processing Letters, 105(3):88--92, 2008.

http://citeseerx.ist.psu.edu/viewdoc/download?doi=10.1.1.112.6268&rep=rep1&type=pdf

¹⁸⁶ Sudholt, Dirk, and Christian Thyssen. "Running Time Analysis of Ant Colony Optimization for Shortest Path Problems." *Journal of Discrete Algorithms*, vol. 10, January 2012, pp. 165–180. doi:10.1016/j.jda.2011.06.002. <u>https://core.ac.uk/download/pdf/82044451.pdf</u>

 ¹⁸⁷ RDF 1.1 Primer. W3C Working Group Note 24 June 2014. <u>https://www.w3.org/TR/rdf11-primer/</u>
 ¹⁸⁸ Olaf Hartig and Bryan Thompson (2019) *Foundations of an Alternative Approach to Reification in RDF*. <u>https://arxiv.org/pdf/1406.3399.pdf</u>

¹⁸⁹ COVID-19 Knowledge Graph (LPG). <u>https://covidgraph.org/</u>

35 • Shoumen Datta • shoumen@mit.edu (MIT) and sdatta8@mgh.harvard.edu (Massachusetts General Hospital, Harvard Medical School)

¹⁹⁰ Philip G. Breen, Christopher N. Foley, Tjarda Boekholt, Simon Portegies Zwart (2019) *Newton vs the machine: solving the chaotic three-body problem using deep neural networks*. DOI 10.1093/mnras/staa713 https://arxiv.org/pdf/1910.07291.pdf

 ¹⁹¹ Niedermayer D. (2008) An Introduction to Bayesian Networks and Their Contemporary Applications. In: Holmes D.E., Jain L.C. (eds) Innovations in Bayesian Networks. Studies in Computational Intelligence, vol 156. Springer. <u>https://doi.org/10.1007/978-3-540-85066-3_5</u>
 ¹⁹² Zadie Smith (2000) White Teeth. London: Hamish Hamilton, 2000. ISBN 978-0375703867

https://core.ac.uk/download/pdf/322497862.pdf in *The Globe and Mail*, May 27, 2000, D16-17 and *The Women's Review of Books*, Volume XVIII, No. 1 (October 2000): Cover and pp. 19-20.

¹⁹³ Shane, Janelle. You Look like a Thing and I Love You: How Artificial Intelligence Works and Why It's Making the World a Weirder Place. First edition. Voracious/Little, Brown and Company, 2019. ISBN-13: 9780316525244 https://aiweirdness.com/

¹⁹⁴ Fox, John and Subrata Das. *Safe and Sound: Artificial Intelligence in Hazardous Applications*. AAAI Press/MIT Press, June 2000. ISBN: 9780262062114

¹⁹⁵ Werner Heisenberg (1927) *Uber den anschaulichen Inhalt der quantentheoretischen Ki "nematik und Mechanik.* Z. Phys. 43 (1927) 172–198

http://philsci-archive.pitt.edu/8590/1/Heis1935_EPR_Final_translation.pdf

¹⁹⁶ Paul Busch, Teiko Heinonen, and Pekka Lahti (2007) *Heisenberg's Uncertainty Principle*. Physics Reports 452 (2007) 155-176 <u>https://arxiv.org/pdf/quant-ph/0609185.pdf</u>

¹⁹⁷ Cade Metz (2016) Google's AI Wins Fifth and Final Game Against Go Genius Lee Sedol.

https://www.wired.com/2016/03/googles-ai-wins-fifth-final-game-go-genius-lee-sedol/

¹⁹⁸ What A Girl Wants (2003) <u>https://www.imdb.com/title/tt0286788/</u>

```
(Clip "CoCo Pops" https://www.youtube.com/watch?v=DQaHIFC9034)
```

¹⁹⁹ Nikolass Tinbergen. <u>https://www.nobelprize.org/prizes/medicine/1973/tinbergen/facts/</u>

²⁰⁰ "Social Behaviour in Animals." *Annals of the Entomological Society of America*, vol. 47, no. 1, March 1954, pp. 24–24. doi:10.1093/aesa/47.1.24

https://link.springer.com/content/pdf/bfm%3A978-94-011-7686-6%2F1.pdf

²⁰¹ Freimer, N.B., Mohr, D.C. Integrating behavioural health tracking in human genetics research. *Nat Rev Genet* 20, 129–130 (2019). https://doi.org/10.1038/s41576-018-0078-y

²⁰² Das, Shirshanka (2020) DataHub: Popular metadata architectures explained.

https://engineering.linkedin.com/blog/2020/datahub-popular-metadata-architectures-explained

²⁰³ Das, Subrata Kumar. *Computational Business Analytics*. CRC Press, Taylor & Francis Group, 2014. ISBN-13: 9781439890707

²⁰⁴ B. Schilit, N. Adams and R. Want, "Context-Aware Computing Applications," 1994 First Workshop on Mobile Computing Systems and Applications, Santa Cruz, California, USA, 1994, pp. 85-90.
 doi: 10.1109/WMCSA.1994.16. http://csis.pace.edu/~marchese/CS396x/L3/wmc-94-schilit.pdf
 ²⁰⁵ Kimberle Koile, Konrad Tollmar, David Demirdjian, Howard Shrobe and Trevor Darrell (2003)
 Activity Zones for Context-Aware Computing. MIT AI Memo June 2003-015. MIT AI Laboratory.
 https://dspace.mit.edu/bitstream/handle/1721.1/6720/AIM-2003-015.pdf

²⁰⁶ CRICKET Intentional Naming Service (INS). Project Oxygen, MIT CSAIL. 2002.

http://oxygen.csail.mit.edu/videocricketINS.html and http://oxygen.csail.mit.edu/Overview.html ²⁰⁷ Software Proxy. Project Oxygen, MIT CSAIL. 2002.

http://oxygen.csail.mit.edu/videosoftwareproxy.html and http://oxygen.csail.mit.edu/Overview.html ²⁰⁸ Balakrishnan, Hari. Project Oxygen <u>http://nms.lcs.mit.edu/talks/oxygen-fdis/oxygen-fdis.PPT</u>

²⁰⁹ Rudolph, Larry. "Project Oxygen: Pervasive, Human-Centric Computing – An Initial Experience." *Active Flow and Combustion Control 2018*, edited by Rudibert King, vol. 141, pp. 1–12. 2001, Springer. doi:10.1007/3-540-45341-5_1

²¹⁰ Jason I. Hong and James A. Landay (2001) An Infrastructure Approach to Context-Aware Computing.
 Human–Computer Interaction Journal, 16:2-4, pp. 287-303. DOI: 10.1207/S15327051HCI16234_11
 www.cs.cmu.edu/~jasonh/publications/hci-infrastructure-approach-context-aware-computing.pdf

²¹¹. Winograd, T. *Architectures for Context*. Human-Computer Interaction Journal, 16:2-3, (2001). http://www.douri.sh/classes/ics203bs04/18-Winograd-Architectures.pdf

²¹² Gaëtan Rey and Joëlle Coutaz (2003) *The Contextor Infrastructure for Context-Aware Computing* http://citeseerx.ist.psu.edu/viewdoc/download?doi=10.1.1.508.2115&rep=rep1&type=pdf

²¹³ Dey A.K., Salber D. and Abowd G.D. *A Conceptual Framework and a Toolkit for Supporting the Rapid Prototyping of Context-Aware Applications*. <u>https://www.cc.gatech.edu/fce/contexttoolkit/</u>

Human-Computer Interaction Journal, Vol. 16, (2001) <u>www.cc.gatech.edu/fce/ctk/pubs/HCIJ16.pdf</u> http://www.cs.cmu.edu/~anind/context.html

 ²¹⁴ Hamed Alqahtani, Charles Z. Liu, Manolya Kavakli-Thorne and Yuzhi Kang (2019) An Agent-Based Intelligent HCI Information System in Mixed Reality. 28th International Conference on Information Systems Development (ISD2019 Toulon, FR) <u>https://arxiv.org/ftp/arxiv/papers/1911/1911.02726.pdf</u>
 ²¹⁵ Multilingual Speech Interface. Project Oxygen, MIT CSAIL. 2002.

http://oxygen.csail.mit.edu/videomultilingual.html and http://oxygen.csail.mit.edu/Overview.html ²¹⁶ Claudio Ciborra, Kristin Braa, Antonio Cordella, Bo Dahlbom, Angelo Failla, Jan Ljungberg, Ole Hanseth and Vidar Hepsø. *From Control to Drift: The Dynamics of Corporate Information Infrastructures.* Oxford University Press, USA. Revised edition (Dec 15, 2001) ISBN 978-0199246632 ²¹⁷ Braden, R., Clark D. D. and Shenker S. (1994) *Integrated Services in the Internet Architecture: An Overview.* Technical Report, RFC 1633, IETF. https://www.icsi.berkeley.edu/icsi/node/5205 https://www.icsi.berkeley.edu/pubs/networking/rfc1633.pdf

²¹⁸ Ramasamy Rajeswari, Alagan. "A Mobile Ad Hoc Network Routing Protocols: A Comparative Study." *Recent Trends in Communication Networks*, edited by Pinaki Mitra, IntechOpen, 2020. doi:10.5772/intechopen.92550

²¹⁹ Ramanathan, R., Steenstrup, M. Hierarchically-organized, multihop mobile wireless networks for quality-of-service support. *Mobile Networks and Applications* **3**, 101–119 (1998).

https://doi.org/10.1023/A:1019148009641

https://link.springer.com/content/pdf/10.1023/A:1019148009641.pdf

37 • Shoumen Datta • shoumen@mit.edu (MIT) and <a href="

²²⁰ CORBA (Common Object Request Broker Architecture) <u>https://www.corba.org/</u>

²²¹ Pet Lifestyle Connectivity <u>https://www.litter-robot.com/litter-robot-iii-open-air-with-connect.html</u>

²²² Timnit Gebru, Jamie Morgenstern, Briana Vecchione, Jennifer Wortman Vaughan, Hanna
 Wallach, Hal Daumé III and Kate Crawford. *Datasheets for Datasets*. <u>arXiv:1803.09010v7</u> 19 Mar 2020.
 <u>https://arxiv.org/pdf/1803.09010.pdf</u>

²²³ Karen Hao (2020) "We Read the Paper That Forced Timnit Gebru out of Google. Here's What It Says." *MIT Technology Review*. <u>https://www.technologyreview.com/2020/12/04/1013294/google-ai-ethics-research-paper-forced-out-timnit-gebru/</u>

 ²²⁴ Emma Strubell, Ananya Ganesh and Andrew McCallum (2019) *Energy and Policy Considerations for Deep Learning in NLP*. In 57th Annual Meeting of the Association for Computational Linguistics (ACL).
 Florence, Italy. July 2019 arXiv:1906.02243v1 (5 June 2019) <u>https://arxiv.org/pdf/1906.02243.pdf</u>
 ²²⁵ Ben Hutchinson, Vinodkumar Prabhakaran, Emily Denton, Kellie Webster, Yu Zhong and Stephen

Denuyl (2020) *Social Biases in NLP Models as Barriers for Persons with Disabilities.* Proceedings of the 58th Annual Meeting of the Association for Computational Linguistics, pp. 5491–5501, July 5-10, 2020. https://www.aclweb.org/anthology/2020.acl-main.487.pdf

²²⁶ Timnit Gebru (2019) "Race and Gender" in Oxford Handbook on AI Ethics Book Chapter on Race and Gender arXiv:1908.06165v1 (8 Aug 2019) https://arxiv.org/ftp/arxiv/papers/1908/1908.06165.pdf
 ²²⁷ Jacob Devlin, Ming-Wei Chang, Kenton Lee and Kristina Toutanova (2018) *BERT: Pre-training of Deep Bidirectional Transformers for Language Understanding*. arXiv:1810.04805 (ver October 11, 2018) https://arxiv.org/pdf/1810.04805.pdf (version 24 May 2019)

²²⁸ Bassett, Mary T. "Tired of Science Being Ignored? Get Political." *Nature*, October 2020, vol. 586, no. 7829, pp. 337–337. doi:10.1038/d41586-020-02854-9

https://media.nature.com/original/magazine-assets/d41586-020-02854-9/d41586-020-02854-9.pdf

²²⁹ Simon Winchester (2009) *The Professor and the Madman: a Tale of Murder, Insanity, and the Making of the Oxford English Dictionary.* HarperCollins (October 13, 2009)

²³⁰ DAMS – Download pdf from the MIT Library <u>https://dspace.mit.edu/handle/1721.1/123984</u>

²³¹ C. Perera, A. Zaslavsky, P. Christen and D. Georgakopoulos. *Context Aware Computing for The Internet of Things: A Survey.* IEEE Communications Surveys & Tutorials, vol. 16, no. 1, pp. 414-454.
First Quarter 2014, doi: 10.1109/SURV.2013.042313.00197. Preprint 5 May 2013
https://arxiv.org/pdf/1305.0982.pdf

²³² Winter, J.S. Emerging Policy Problems Related to Ubiquitous Computing: Negotiating Stakeholders' Visions of the Future. *Know Techn Pol* **21**, 191–203 (2008). <u>https://doi.org/10.1007/s12130-008-9058-4</u> <u>https://link.springer.com/content/pdf/10.1007/s12130-008-9058-4.pdf</u>

²³³ Hoff, H. (2011). Understanding the Nexus. Background Paper for the Bonn2011 Conference: The Water, Energy and Food Security Nexus. Stockholm Environment Institute, Stockholm. https://mediamanager.sei.org/documents/Publications/SEI-Paper-Hoff-UnderstandingTheNexus-2011.pdf

²³⁴ Eric S. McLamore, Evangelyn Alocilja, Carmen Gomes, Sundaram Gunasekaran, Daniel Jenkins, Shoumen. P.A. Datta, Yanbin Li, Yu (Jessie) Mao, Sam R. Nugen, José I. Reyes-De-Corcuera, Paul Takhistov, Olga Tsyusko, Jarad P. Cochran, Tzuen-Rong (Jeremy) Tzeng, Jeong-Yeol Yoon, Chenxu Yu and Anhong Zhou (2021) *FEAST of Biosensors: Food, Environmental and Agricultural Sensing Technologies* (*FEAST*) in North America (paper submitted to BioSensors and Bioelectronics). Draft available from the MIT Library "FEAST" pdf from https://dspace.mit.edu/handle/1721.1/123983

²³⁵ Giacobassi, C.A., Oliveira, D.A., Pola, C.C., Xiang, D., Tang, Y., Datta, S.P.A., McLamore, E.S. and Gomes, C.L. Sense–Analyze–Respond–Actuate (SARA) Paradigm: Proof of Concept System Spanning Nanoscale and Macroscale Actuation for Detection of Escherichia coli in Aqueous Media. Actuators 2021, 10, 2. https://dx.doi.org/10.3390/act10010002 https://www.mdpi.com/2076-0825/10/1/2/pdf
Download "SARA" from the MIT Library https://dspace.mit.edu/handle/1721.1/123983

²³⁶ Datta, Shoumen Palit Austin, Tausifa Jan Saleem, Molood Barati, María Victoria López López, Marie-Laure Furgala, Diana C. Vanegas, Gérald Santucci, Pramod P. Khargonekar and Eric S. McLamore (2020) *Data, Analytics and Interoperability between Systems (IoT) is Incongruous with the Economics of Technology: Evolution of Porous Pareto Partition (P3).* Chapter 2 (in press, Wiley). Download pre-print "P3" from the MIT Library https://dspace.mit.edu/handle/1721.1/123984

 $\frac{1}{2} \int \frac{1}{2} \int \frac{1}$

Statement of Bias

History is colored by the grasp, insight and prejudices of the narrator. Therein lies the introduction of bias. This essay is not an exception. Critics have pointed out an inclination for Western advances and proclivity to focus on progress in certain fields but limited to the USA. This essay is guilty, as charged. The purpose of this essay is to provoke debate and disagreement. It may be viewed as a product of scripturience of an obstreperous raconteur who eschews obfuscation. The opinions expressed in this essay are solely due to the author and does not represent the views of the institutions with which the author is affiliated. Thank you.